

### Item No:

Date:

Licensing Ref No:

Title of Report:

Report of:

Wards involved:

Policy context:

Financial summary:

Report Author:

Contact details

## Licensing Sub-Committee Report

10 February 2022

21/10871/LIPN - New Premises Licence

Desai News 19 Spring Street London W2 1JA

Director of Public Protection and Licensing

Hyde Park

City of Westminster Statement of Licensing Policy

None

Karyn Abbott Senior Licensing Officer

Telephone: 020 7641 6500 Email: kabbott@westminster.gov.uk

## 1. Application

1-A Applicant and premises				
Application Type:	New Premises Licence, Licensing Act 2003			
Application received date:	6 October 2021			
Applicant:	Mr Bhavikkumar Rasiklal Pa	tel		
Premises:	Desai News			
Premises address:	19 Spring Street Ward: Hyde Park			
	W2 1JA Cumulative None Impact Area:			
		Special Consideration Zone:	None	
Premises description:	According to the application form, the premises proposes to operate as a convenience store.			
Premises licence history:	This is a new premises licence application and therefore no premises licence history exists.			
Applicant submissions:	The applicant has provided a letter to resident with agreed conditions, correspondence with Environmental Health with an extra agreed condition plus the premises training manual which can be found at <b>Appendix 2.</b>			
Applicant amendments:	None			

1-B Proposed licensable activities and hours							
Sale by ret	Sale by retail of alcoholOn or off sales or both:Off				Off		
Day:	Mon	Tues Wed Thur Fri Sat Su				Sun	
Start:	08:00	08:00	08:00	08:00	08:00	08:00	10:00
End:	23:00	23:00	23:00	23:00	23:00	23:00	22:30
Seasonal variations/ Non-     None       standard timings:							

Hours premises are open to the public							
Day:	Mon	Tues	Wed	Thur	Fri	Sat	Sun
Start:	08:00	08:00	08:00	08:00	08:00	08:00	10:00
End:	23:00	23:00	23:00	23:00	23:00	23:00	22:30
Seasonal variations/ Non- standard timings:			None				
Adult Entertainment:			None				

### 2. Representations

2-A Responsible Authorities				
Responsible Authority:	Environmental Health Service			
Representative:	Dave Nevitt			
Received:	3 November 2021 (Withdrawn 8 <sup>th</sup> November 2021)			

I wish to make Representations on the following grounds:

Representation is made in relation to the application, as the proposals are likely to increase Public Nuisance and may impact upon Public Safety.

The Environmental Health Service withdrew their representation on 8<sup>th</sup> November 2021 due to conditions proposed amended and agreed with the applicant. These conditions can be found at Appendix 4.

2-B Other Per	sons	
Name:		
Address and/or Res	sidents Association:	
Received:	14 October 2021	
I object because it may bring anti social behaviour onto the street There are many licensed premises in Paddington station. Praed street. London street. I don't think we need another. Please confirm receipt of representation.		

### 3. Policy & Guidance

The following policies wi	thin the City Of Westminster Statement of Licensing Policy apply:
Policy HRS1 applies	<ul> <li>A. Applications within the core hours set out below in this policy will generally be granted for the relevant premises uses, subject to not being contrary to other policies in the Statement of Licensing Policy.</li> <li>B. Applications for hours outside the core hours set out in Clause C will be considered on their merits, subject to other relevant policies, and with particular regard to the following: <ol> <li>The demonstration of compliance in the requirements of policies CD1, PS1, PN1 and CH1 associated with the likelihood of the effect of the grant of a licence for later or earlier hours on crime and disorder, public safety, public nuisance and the protection of children from harm.</li> <li>If the application is located within a Special Consideration Zone they have demonstrated that they have taken account of the issues identified in that area and provided adequate mitigation.</li> <li>Whether there is residential accommodation in the proximity of the premises that would likely be adversely affected by premises being open or carrying out operations at the hours proposed.</li> <li>The proposed hours of the licensable activities and when customers will be permitted to remain on the premises.</li> </ol> </li> </ul>

	5. The proposed hours when any music, including incidental music, will be played.
	6. The hours when customers will be allowed to take food or drink
	outside the premises or be within open areas which form part of the premises.
	7. The existing hours of licensable activities and the past operation
	of the premises (if any) and hours of licensable premises in the
	vicinity.
	8. Whether customers and staff have adequate access to public
	transport when arriving at and leaving the premises, especially at night.
	9. The capacity of the premises. 10. The type of use, recognising
	that some venues are more likely to impact the licensing objectives
	than others; for example, pubs and bars are higher risk than
	theatres, cinemas and other cultural and sporting venues due to the nature of the operation.
	11. The Licensing Authority will take into account the active
	measures proposed for a 'winding down' period including
	arrangements for people to be collected from the premises to travel
	home safely.
	12. Conditions on hours may be attached that require that the supply
	of alcohol for consumption on the premises ceases a suitable period of time before customers are required to leave the premises.
	13. The council, acting as the Licensing Authority, may reduce hours
	if, after review, it is necessary to impose conditions specifying
	shorter hours in order to promote the licensing objectives.
	14. Specific days for non-standard hours should be identified and
	justified as part of the application to allow responsible authorities
	and interested parties to evaluate the impact that these licensable
	activities may have, and to plan accordingly. The consideration of
	applications for later hours for Bank Holiday Mondays will take into
	account that later hours are generally granted for preceding
	Sundays and that the next day is a working day. Non-specific days
	are expected to be covered by Temporary Event Notices or variation
	applications.
	C. For the purpose of Clauses A and B above, the Core Hours for this application for each premises use type as defined within this
	policy are:
	11b. Shops (off-sales of alcohol where it forms either the
	ancillary or primary use of the premises)
	Monday to Saturday: 8am to 11pm.
	Sunday: 9am to 10.30pm.
Policy SHP1 applies	A. Applications for a shop outside the West End Cumulative Impact
	Zone will generally be granted subject to: 1. The application meeting the requirements of policies CD1, PS1,
	PN1 and CH1.
	2. The hours for licensable activities are within the council's Core
	Hours Policy HRS1.
	3. The operation of any delivery services for alcohol meeting the
	council's Ancillary Alcohol and/or Latenight Refreshment Delivery Service Policy DEL1.
	4. The applicant having taken account of the Special Consideration
	Zone Policy SCZ1 if the premises are located within a designated
	zone.
	5. The application and operation of the venue meeting the definition
	of a shop in Clause C.
	B. Applications for a shop inside the West End Cumulative Impact

Zone will be considered on their own merits and subject to:
1. The application meeting the requirements of policies CD1, PS1,
PN1 and CH1.
2. The hours for licensable activities are within the council's Core Hours Policy HRS1.
3. The operation of any delivery services for alcohol meeting the
council's Ancillary Alcohol and/or Latenight Refreshment Delivery Service Policy DEL1.
4. The applicant having demonstrated that they will not add to
cumulative impact within the Cumulative Impact Zone.
5. The application and operation of the venue meeting the definition
of a shop in Clause C.
C. For the purposes of this policy:
1. A shop is defined as a stall, vehicle, vessel, temporary structure,
building or part of a stall, vehicle, vessel, temporary structure or
building where the primary activity is the sale
of goods or services to customers upon payment.
2. The licensable activities for the sale of alcohol for consumption on
the premises, regulated entertainment and/or late night refreshment
must be ancillary to the primary use of the premises as a shop.
3. The licensable activity of the sale of alcohol for consumption off
the premises must be an ancillary function to the primary use of the
premises unless that primary use is to sell alcohol for consumption
off the premises, e.g. a traditional off licence.

### 4. Equality Implications

The Council in its capacity as Licensing Authority has a duty to have regard to its public sector equality duty under section 149 of the Equality Act 2010. In summary, section 149 provides that a Public Authority must, in the exercise of its functions, have due regard to the need to:

(a) eliminate discrimination harassment, victimisation and any other conduct that is prohibited by or under this Act;

(b) advance equality of opportunity between persons who share a relevant protected characteristic and persons who do not share it; and

(c) foster good relations between persons who share a relevant protected characteristics and persons who do not share it.

Section 149 (7) of the Equality Act 2010 defines the relevant protected characteristics as age, disability, gender reassignment, marriage and civil partnership, pregnancy and maternity, race, religion or belief, sex, and sexual orientation.

Appendix 1	Premises plans
Appendix 2	Applicant supporting documents
Appendix 3	Premises history
Appendix 4	Proposed conditions
Appendix 5	Residential map and list of premises in the vicinity

### 5. Appendices

Report author:	Miss Karyn Abbott
	Senior Licensing Officer

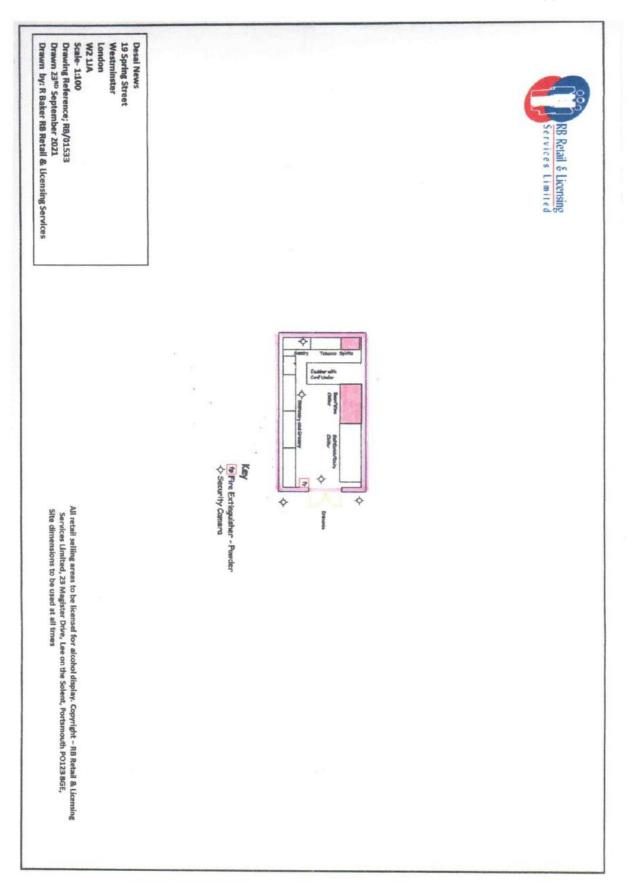
Contact:	Telephone: 020 7641 6500
	Email: kabbott@westminster.gov.uk

If you have any queries about this report or wish to inspect one of t	the background
papers please contact the report author.	

Background Documents – Local Government (Access to Information) Act 1972			
1	Licensing Act 2003	N/A	
2	City of Westminster Statement of Licensing Policy	October 2021	
3	Amended Guidance issued under section 182 of the Licensing Act 2003	April 2018	
4	Metropolitan Police Service	2 November 2021	
5	Environmental Health Service (Withdrawn 8th November 2021)	3 November 2021	
6	Representation 1	10 October 2021	

## Premises Plans

### Appendix 1



#### Applicant Supporting Documents

#### Appendix 2

#### **Correspondence from Applicant to Interested Party**

From: To:	Donovan, Jessica: WCC
Subject: Date: Attachments:	21/10871/LIPN-19 Spring Street, London, W2 1JA 10 November 2021 14:54:00 image001.jpg image002.png

Following your representation against the above application. The applicant's representative has asked the Licensing Service to pass the email below onto you for your consideration.

If the email below addresses you concerns please confirm if you are happy to withdraw your representation.

#### Dear

Dear

We are the Licensing agents acting on behalf of the applicant for the new premises licence for Desai News of 19 Spring Street.

We note your recent representation against the application for a new premises licence for Mr Patel, my client.

May we firstly respectfully mention that I see you included the word need in your email. "Need" is a not a matter that can be taken into consideration by the Licensing Department of Westminster City Council. We are sure should you wish for an independent view regarding the comments in this email Ms Donovan would be happy to oblige.

However, we would say if the shop have been located within a Stress area or Cumulative Impact Zone (which the shop is not) as detailed within the Westminster Licensing Policy then Responsible Authorities (RA's) such as the Police & Environmental Health Pollution control Department would have looked at the application in a completely different light especially if a raft of weaker conditions had been offered with the application. Conditions are of course legally enforceable by the Westminster Licensing Enforcement team and if beached can lead to a variety of punitive measures not least of which is the permanent revocation of the licence.

The actual position is that the Police and EH are now satisfied with the conditions and hours requested particularly as the hours fall within Westminster Licensing policy core hours and the conditions are consistent with the type of licensed premises. We have followed the recommended model condition wording for these premises i.e. a very small Convenience store, which helps the RA's regulate licensed premises.

The Police and EH and all other RA's are familiar with all areas within Westminster City council and work closely with other RA's to ensure a balanced approach is taken when considering to make a representation or not. The Licensing Sub-committee would pay a great deal of attention in their deliberations whether any RA's have objected should an application have been referred to a hearing – which we may add is a cost for both the applicant and the authority.

The shop as previously mentioned is a very small premises and proposes to offer wine and beer from a one metre chiller with a similarly sized unit located behind the counter for spirits and other wines. Problem drinkers tend to prefer high strength beer and cider or very small bottles of spirits called miniatures – this is normally due to their need for very strong alcohol at an affordable price. The applicant has offered conditions to confirm the premises will not be stocking these types of products because they do not wish to attract problem people. The business normally serves those who live and work in close proximity to the premises.

We would respectfully urge you, on behalf of the applicant, to consider withdrawing your representation in light of the information detailed above.

However if you have any questions we would be delighted to assist but would again request that any correspondence comes through Ms Donovan please.

Many thanks and keep safe.

Kind regards

Richard

Richard Baker Director RB Retail & Licensing Services Limited Mobile: 07771 540066

Kind Regards

Jessica Donovan Senior Licensing Officer

Public Protection and Licensing Westminster City Council 15th Floor Westminster City Hall 64 Victoria Street London SW1E 6QP

Direct line: 07815665265

Contact Centre: 020 7641 6500

Email: Jdonovan@westminster.gov.uk

Team E-mail: licensing@westminster.gov.uk

Web: www.westminster.gov.uk

#### **Correspondence between Applicant and Environmental Health**

 From:
 Nevitt, Dave: WCC

 To:
 Richard Baker

 Cc:
 Sondh, Nicole: WCC; Donovan, Jessica: WCC

 Subject:
 RE: 21/10871/LIPN-9 Spring Street, London, W2 1JA

 Date:
 08 November 2021 14:49:46

 Attachments:
 image002.png

Thanks Richard.

On this basis I withdraw the EH Representation.

From: Richard Baker <info@rbrls.co.uk>
Sent: 08 November 2021 11:18
To: Nevitt, Dave: WCC <dnevitt@westminster.gov.uk>
Cc: Sondh, Nicole: WCC <nsondh@westminster.gov.uk>; Donovan, Jessica: WCC
<jdonovan@westminster.gov.uk>
Subject: FW: 21/10871/LIPN-9 Spring Street, London, W2 1JA

#### Hi Dave

Many thanks for your email re alternative and fresh conditions for the above named premises licence application.

The client has just confirmed he accepts both as detailed below.

Can I assume you will now withdraw your representation?

Many thanks for your kind assistance and keep safe.

Kind regards

Richard

Richard Baker Director RB Retail & Licensing Services Limited Mobile: 07771 540066

Richard W R Baker -- RB Retail & Licensing Services Limited - Telephone: 07771 540066, Facsimile: 02392 556886, All correspondence to: RB Retail & Licensing Services Limited - 23 Magister Drive, Lee on the Solent, Portsmouth, Hampshire, PO13 8GE. This email and any attachments or files transmitted with it are strictly confidential and intended solely for the named addressee. It may contain privileged and confidential information and if you are not the intended recipient you must not copy, distribute or use the communication in any other way. If you receive this email in error please contact the sender as soon as possible and delete the email and any attachments. We believe that this email is virus free but we cannot guarantee this. Recipients should therefore check for viruses and similar harmful devices and we cannot accept liability for any which may occur.

From: Nevitt, Dave: WCC <<u>dnevitt@westminster.gov.uk</u>>

Sent: 08 November 2021 07:22
To: Richard Baker <<u>info@rbrls.co.uk</u>>
Cc: Sondh, Nicole: WCC <<u>nsondh@westminster.gov.uk</u>>
Subject: RE: 21/10871/LIPN-9 Spring Street, London, W2 1JA

Hi Richard

Thanks for your email.

May I suggest a tweak to the wording of Condition 1:

'If the premises is open for business to the public outside of the hours authorised by this Licence for the sale of alcohol, the licence holder shall ensure that all alcohol within the premises (including alcohol behind the counter) is secured in a locked store room or behind locked grilles, locked screens or locked cabinet doors so as to prevent access to the alcohol by both customers and staff.'

I am happy with the wording of Condition 2.

Many thanks.

From: Richard Baker <<u>info@rbrls.co.uk</u>>
Sent: 05 November 2021 16:28
To: Nevitt, Dave: WCC <<u>dnevitt@westminster.gov.uk</u>>
Cc: Sondh, Nicole: WCC <<u>nsondh@westminster.gov.uk</u>>
Subject: RE: 21/10871/LIPN-9 Spring Street, London, W2 1JA

Hi Dave

Sorry its taken so long to come back to you after our chat this afternoon.

I have been trawling through the New Licensing Policy that was issued last month and I cannot find the wording for policies 28 & 33 re shutters etc outside of core hours.

I have gone to a previous application and provided some rough wording for your kind consideration based on that old wording. The client is happy to offer the below wording.

- Should the premises decide to extend their operating hours for the sale of non-licensable activity goods outside of the current core licensing hours authorised for the sale of alcohol and whilst the premises are open to the public, the licence holder shall ensure that all alcohol within the premises (including alcohol behind the counter) is secured in a behind locked grilles, locked screens or locked cabinet doors so as to prevent access to the alcohol by both customers and staff.
- Prominent signage indicating the permitted hours for the sale of alcohol shall be displayed so as to be visible before entering the premises, where alcohol is on public display, and at the point of sale.

Any thoughts?

#### **Correspondence from the Police**

From:	Sondh, Nicole: WCC
To:	Richard Baker
Cc:	Donovan, Jessica: WCC
Subject:	New Premises Licence Application - 19 Spring Street 21/10871/LIPN
Date:	02 November 2021 16:49:41
Date.	02 November 2021 10.45.41

To Mr Baker,

#### RE: New Premises Licence Application - 21/10871/LIPN

I am emailing with reference to the above new premises licence application.

The Metropolitan Police as a responsible authority do not object to this application. Consideration has been given to the impact that this premises would have on Crime and Disorder in the area and whilst there are number of licenced premises currently operating, conditions have been proposed by the applicant in order to allay any concerns. The premises is not located within the Cumulative Impact Area and the hours applied for are within the core hours listed in the Westminster Licensing Policy.

Kind Regards

Nicole

PC Nicole Sondh 2438AW Westminster Police Licensing Unit

Address: Westminster City Hall, 15<sup>th</sup> Floor, 64 Victoria Street, London, SW1E 6QP Tel: 020 7 641 1705 Email: nsondh@westminster.gov.uk

## **RB Retail & Licensing** Services Limited

Mobile: 07771 540066 Email: info@RBRLS.co.uk www.alcohol-licence-services.co.uk

# PREMISES LICENCE SITE OPERATIONS MANUAL

Store Name:
Address:
Issued:

© RB Retail & Licencing Service Limited



## FOREWORD

The Licensing Act 2003 came into force on the 24th November 2005, significantly changing the licensing regime for permissions to sell alcohol for consumption either on or off the premises and regulated entertainment. The Act also introduced a new late night refreshment regime. The penalties for failure to follow the rules have become far more stringent and the possibility of onerous conditions, suspension of the licence or indeed permanent revocation is a very likely possibility for those who operate a slack regime within their place of business. The cost of defending a licence in danger through poor management procedures is far greater than doing the job properly from the start.

Since enactment, many changes and amendments have altered and updated the Act to reflect both government initiatives and new case law as the Act is tested in the higher courts. This has required continued re-interpretation of specific areas of the Act as reflected in the written guidance produced by the government department responsible for alcohol licensing - until recently the Department for Culture Media and Sport (DCMS) but since 2010 the Home Office.

Changes occur as successive governments respond to political pressures and endeavour to keep the law current, relevant and fit for purpose - balancing the interests of the various sectors of the licensed trade, the authorities charged with the enforcement and day-to-day housekeeping required by statute against the communities which may be affected by the operation of licensed premises.

For retailers the provision of alcohol to their customers for consumption on or off their premises is a crucial part of their business; in many cases underpinning a viable business and without which the business may struggle to survive. Over the years government attitudes to the sale and availability of alcohol have differed. Until recently the culture has been favourable and permissive towards the retailer of alcohol but the last ten years has seen increased regulation with more attention paid to the views of local people and the police in both applications for, and in the running of, licensed premises.

Momentum continues to build towards a far more regulated and controlled market place. There is a growing view in government, and among those charged with running the licensing system, that the licensed retailer, via regulation, has a greater responsibility towards the local community. While a premise licence gives a retailer the right to sell alcohol to support a more profitable business they will be held accountable for the repercussions of irresponsible selling.

It is essential that businesses are properly run with effective due diligence procedures in place. This includes regular training and guidance for their staff, adequate written records of compliance with appropriate day-to-day in-store precautions. Responsible retailing is a basic but crucial requirement for all of those who are licensed to sell alcohol. This manual is designed to assist your business in ensuring that it is operating to the best standards.

The last five years have seen many statutes and regulations introduced. They cover the various processes of applying for a licence as well as the running of the licence once granted together with the consequences of breaches of the rules. Some of the most important are listed below.

This manual provides guidance for site operators to assist them in acquiring a firm footing with regard to alcohol sale compliance procedures. The manual should only be used by businesses who have acquired this Licensing Guidance Manual direct from RB Retail & Licensing Services Limited and have the received necessary instruction on how to use this manual.



## COPYRIGHT

The material contained within this manual is subject to copyright protection. This material may be produced free of charge in any format or medium - provided it is reproduced accurately and not in a misleading context.

Where the material is being published, or issued to others, the sources and copyright status should be acknowledged. Where any of the copyright items within this manual are being republished or copied to others, the source of the material is to be identified and the copyright status acknowledged. The permission to reproduce copyright material does not extend to any material within this manual which is identified as being from a third party. Authorisation to reproduce such material would need to be obtained from the copyright holders concerned.

Contains public sector information licensed under the Open Government Licence v1.0.

## DISCLAIMER

Every care has been taken in the compilation of the information contained within this manual to ensure that all information is up to date and accurate. RB Retail & Licensing Services Limited accepts no liability in connection with any loss, damage or inconveniences arising as a consequence of any use of, or the inability to use, any information within this manual.

Information and guidance contained within this manual does not constitute legal or other professional advice.

It should be noted that this manual only takes account of matters connected with the Licensing Act 2003 up to the issue of this revision of this manual.

This manual should be used as a guide only and cannot replace legal advice.

Error and omission excepted.





## Introduction

- This Premises Licence Operation Manual contains instructions and guidance covering policies and procedures for various premises licence applications and the subsequent use of the premises for licensable activities.
  - To assist staff training awareness a pamphlet called `Licensing Rules & Procedures' which mirrors section III is included.

The Manual is for the use of staff who currently are or will be offering licensable activities. Uses include:

- Making an application and/or variations for the premises licence.
- Applying policies and procedures correctly and consistently.
- Establishing and maintaining retail operations standards for the sale of alcohol and other licensable activities.
- Referencing important information quickly and easily.
- Providing guidance to staff as part of their on-going training and development.
- Additionally, important and relevant licensing documents specific to your business, can be filed in this manual within section 8.

## **Manual Contents**

#### **Section I - Licensing Applications**

- I.I Preparing a new licence application
- I.II Application form and notices
- I.III Licence applicants to give greater consideration to local area
- I.IV New powers following the passing into law of the Police Reform & Social
- Responsibility Act 2011
- I.v Premises licence conditions
- I.vi Licensing committee hearing etiquette
- I.VII The Premises licence
- I.VIII Premise scale plan I.IX Designated Premises Supervisor (DPS)
- I.x DPS Variation
- DFS Variation
- I.xi Premises Licence Variation Guidance
- I.XII Transfer of a Premises Licence
- I.XIII When a licence lapses
- I.xiv Personal Licenses

#### Section II - Operational guidance

- II.I Alcohol strengths and effects
- II.II Legal matters / best practice
- II.III Theft
- II.IV Right of entry to premises
- II.v Staffing
- II.vi Prosecution
- II.VII New mandatory conditions
- II.VIII Growing Police concern regarding pre-loading
- II.IX Legal / best practice requirement, regarding display material / notices
- II.x Statutory / best practice notices

#### Section 3 - Training

- III.0 The training regime
- III.I Understanding the licensing objectives
- III.II Business licensable hours
- III.III Consumption off the premises
- III.IV Consumption on the premises
- III.v Staff authorisation
- III.vi Under age sale
- III.VII Training guidelines regarding the sale of age restricted products
- III.viii Checking Proof of Age
- III.IX How to recognise and deal with false I.D.
- III.x What to watch out for regarding the identification of a person possibly under the influence of alcohol
- III.xi Conflict Management practical steps
- III.xII Duty to refuse service
- III.xIII Test purchases
- III.xiv Refusals Book
- III.xv Reviews
- III.xvi Street Drinking & Super Strength Beer/Lager/Cider
- III.xvii Alcohol Delivery Services
- III.xvIII Ban on selling of Below Cost Alcohol
- III.xix Right to work in the UK
- III.xx Staff Training Revision

#### Section IV - Due diligence records

- IV.0 Initial 1 test and answer papers
- IV.1 Initial 2 test and answer papers
- IV.II Refresher 1, test and answer papers
- IV.III Refresher 2, test and answer papers
- IV.IV Refresher 3, test and answer papers
- IV.v Training Statement
- IV.vi Authorisation to sell alcohol
- IV.VII Annual DPS refresher training planner
- IV.viii DPS monthly checklist
- IV.IX Alcohol staff training pamphlet & log sheet
- IV.x Premises licence nominated keeper
- IV.xi Blank refusal sheet & store header
- IV.XII Staff training pamphlet
- IV.xIII Blank designated premises supervisor consent form (D.P.S)
- Section V Product knowledge
  - V.I Wine production / classification
  - V.II Alcohol strengths

#### Section VI - Other licensable activity

- VI.I Late Night Refreshments (LNR)
- VI.II An outline of regulated entertainment

#### Section VII - Staff training records

Section VIII - Licence Documents

RB Retail & Licensing



## SECTION I (1): Licensing Applications

14.

© RB Retail & Licencing Service Limited

## RB Retail & Licensing Services Limited

## I.I PREPARING A NEW LICENSING APPLICATION

To make an application for a premises licence or to subsequently vary it notices must be served on the Licensing Authority (generally the local authority) for the area in which the premises are located as well as on the responsible authorities.

At the same time the application must be advertised on the premises itself by way of blue A4 notices displayed on the boundary every 50 meters for the next 28 days from the day after service on the licensing authority.

The site notices must be on display 24/7 for the whole 28 day period and care should be taken to ensure that they are not obscured by shuttering at night or other obstructions at any time thereby offering a clear view to passers by.

An advertisement must also be placed in a local paper within the first ten working days of that 28-day period.

These notices are required under the Licensing Act 2003 in order that as many people as possible get to know about the application and those that object to it can make their views known by making representations, as they are known, to the licensing authority within the 28 day period.

Once the 28-day period is complete, if there are no representations, the licence must be granted as applied for.

Where representations have been made by any of the responsible authorities these can sometimes be dealt with by way of negotiation. For example, all parties may agree to a condition that can be applied to the new licence, removing the need for the hearing and allowing the grant of the licence.

There are three groups of people who can make representation:

- Responsible authorities e.g. police, trading standards etc.
- Other persons which includes people resident in the locality and local businesses /organisations.
- Any of the above can also request any of the following to speak on their behalf: Local Councillors, local representative, friend, Member of Parliament, Members of the Welsh Assembly local Ward or Parish Councillors.

Representations must be made on one or more of the four licensing objectives:

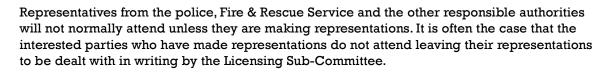
- The prevention of crime & disorder
   Public safety
- The prevention of public nuisance
   The protection of children from harm

If representations have been received and agreement cannot be reached, a hearing must be held in the next 20 working days from the end of the period of notice.

The hearings are usually held in the Council Chamber or a committee room in the Council Offices.

At the hearing before the local authority Licensing Authority sub-committee there are usually three councillors supported by a legal advisor, often a solicitor or a barrister and another officer who is also responsible for the process and procedures of the committee. One of the councillors is nominated as chairperson for the meeting and there is a Licensing Officer from the Authority who will normally set out the application and is also responsible for checking that all the required documentation has been completed satisfactorily.





Representations at a hearing can be made, in person, or by a representative or spokesperson, often a ward councillor, but the representations can only be made on the initial written notification and other matters should not be raised or added to at the hearing.

Applications before the licensing committee may be put by the applicant who may be represented by a solicitor or a barrister presenting the documentation and the facts to the committee.

Depending on the representations received it may not be necessary for the proposed premises licence holder or proposed designated premises supervisor to attend as RB Retail & Licensing Services Limited can attend on their behalf but we will obviously liaise with the applicant on this point. However, it is good practice to have one or more present should questions arise that require local or specific knowledge.

The hearing takes the form of a discussion led committee meeting with a panel usually made up of three councillors who assess the application, listen to the representations and then decide whether to grant the licence as applied for, apply conditions or refuse it entirely, or to grant a part of the application (if more than one licensable activity is applied for).

Any decision reached can be appealed to the local Magistrates' Court if either the applicant or those opposing the application are aggrieved at the decision reached by the committee. The appeal must be lodged within 21 days of the date of the letter notifying the applicant of the committee's decision.

It should be noted however that the Magistrates' Court has power to award costs against a party to the appeal, usually the loser; although it may not be easy to secure costs against an authority even if the appeal is successful.

## I.II APPLICATION FORM AND NOTICES

Since the introduction of the Police Reform & Social Responsibility Act 2011 which came into force on 25th April 2012 applicants must give greater consideration to the local area when setting out the steps they will take to promote the licensing objectives and to provide responsible authorities and the licensing authority with fuller information on which to make informed representations or determinations.

#### How will this change be made?

The application form must first be completed and served on the licensing department of your local authority plus a copy sent to the responsible authorities in your area.

The date of service of the notice then puts into motion the application process.

There is a 28 day period in which representations may be made in respect of the application.

During this period the site notice must also be displayed on the premises in accordance with the Licensing Regulations.

If there are representations the application can be expected to go to a committee hearing, although it will be prudent to seek to negotiate with those making the representations to reach agreement and thereby avoid the cost and delay of a hearing, if there are no representations the licence must be granted as applied for.





The guidance for applicants and statutory guidance for licensing authorities has been amended to prompt licence applicants, when outlining the steps they will take to promote the licensing objectives, to provide contextual information to support the steps they intend to take and demonstrate an awareness of the local community in which the premises would be based. This may include contextual information on issues such as the local areas's social-demographic characteristics, specific local crime and disorder issues and an awareness of the local environment.

## I.III LICENCE APPLICANTS TO GIVE GREATER CONSIDERATION TO LOCAL AREA

#### What is the policy aim?

As part of its commitment to re-balance the Licensing Act 2003 in favour of local communities, the Government is keen that licence applicants give greater consideration to the local area when making their application.

Currently, as part of the licence application process, applicants are required to set out in the operating schedule accompanying their application the steps they intend to take to promote the licensing objectives. Some licensing authorities have reported that this section of the application is often poorly completed, providing licensing authorities with very little information on which to make their determination.

#### What are the benefits to the local area?

The additional information will hopefully ensure that greater consideration is given to local issues when determining licence applications. The additional information will be of value to licensing authorities, responsible authorities and other parties who if dissatisfied are able to make representations with regard to licence applications to ensure the promotion of the licensing objectives in the local area.

## How will licence applicants be required to demonstrate that they are considering the interests of the local community when setting out the steps they will take to promote the licensing objectives?

Applicants will be required to provide information as part of the licence application form on issues such as the local area's social-demographic characteristics, specific local crime and disorder issues and an awareness of the local environment which will be of benefit to the licensing authority when determining the application. Specific local issues, such as crime and disorder issues, are likely to influence the steps that applicants will need to take to promote the licensing objectives in their own premises and applicants will therefore be required to demonstrate an awareness of such issues when setting out why particular steps will be taken to promote the licensing objectives.

## What information are licence applicants currently required to provide regarding the steps they will take to promote the licensing objectives?

When preparing an operating schedule applicants are required to set out the steps necessary, if any, for the promotion of the licensing objectives. In doing so, applicants are expected to have regard to the statement of licensing policy for their area and to be aware of the expectations of the licensing authority and responsible authorities in terms of the steps that are necessary to promote the licensing objectives.





## UNDERSTANDING THE LICENSING OBJECTIVES

All licence applications must comply with four objectives, namely:

- The prevention of crime and disorder
- Public safety
- The prevention of public nuisance
- The protection of children from harm

The example below refers to both new and full variation premises licence applications.

#### **CRIME AND DISORDER**

A local authority, may take into account and recognise that certain criminal activity or associated problems may be taking place or have taken place either within specific premises or in the vicinity, despite the best efforts of the staff at the premises. In such circumstances, the council is empowered to take any necessary steps to remedy the problems. Its role is to promote the licensing objectives in the interests of the wider community rather than determine guilt or innocence of individuals. Such issues are for the courts of law.

Problems could include - anti social behaviour in the vicinity or past problems with the premises and or people involved/working in the business.

#### **PUBLIC SAFETY**

The council, as the licensing authority, should not take into account any issues that are dealt with in other legislation, such as public health, cleanliness or hygiene.

Problems covered include - overcrowding (leading to an increased risk of violence or to the safety of people in the premises); fire issues; anyone being hurt or having an accident in any premises.

The public safety objective is concerned with the physical safety of staff, visitors and customers using the relevant premises and not with public health.

As part of the application process, applicants must consider the impact of their premises in relation to the licensing objectives. They should consider implementing the measures listed below.

- The premises should comply with all statutory fire safety controls.
- The premises must comply with all food safety regulations.
- Provide disabled facilities and take reasonable steps to change their practices, policies or proceedures or provide a reasonable alternative method of making their services available to disabled people.

Health and safety issues such as:

- falls from height
- slips and trips
- manual handling
- slips on wet or food contaminated floors
- being struck by something (such as sharp knives or falling objects)
- machinery.

#### THE PREVENTION OF PUBLIC NUISANCE

The issues mainly relate to noise nuisance, light pollution, noxious smells and litter arising from licensable activities at the premises.

#### THE PROTECTION OF CHILDREN FROM HARM

This objective relates to the protection of children from moral, psychological and physical harm. This includes protecting them from early exposure whilst visiting this premises to:

- strong language
- sexual expletives
- adult entertainment
- drinking alcohol
- smoking
- drug taking
- gambling
- violence





## I.IV New powers following the passing into law of the Police Reform & Social Responsibility Act 2011

#### **Early Morning Alcohol Restriction Orders**

Early Morning Alcohol Restriction Orders (EMRO) due to come into force in October 2012 will enable licensing authorities to restrict sales of alcohol in the whole or a part of their areas for any specific period between 12 midnight and 6 am, if they consider this appropriate for the promotion of the licensing objectives.

#### Late Night Levy - What is the late night levy?

The late night levy ('the levy') will enable licensing authorities to raise a contribution from late-opening alcohol suppliers towards policing the night-time economy. It will be a local power that licensing authorities can choose whether or not to exercise. It must cover the whole of the licensing authority's area. However, the licensing authority will also choose the period during which the levy applies every night, between midnight and 6 am and decide what exemptions and reductions should apply from a list set out in regulations. The levy if adopted is unlikely to come into force before June 2013.

• Who will the late night levy affect?

If a licensing authority chooses to introduce the levy in their area, all licensed premises which are authorised to supply alcohol in the levy period will be affected. Premises that do not wish to operate in the levy period will be able to make a free minor variation to their licence before the levy is introduced.

## Increase the weight licensing authorities will have to give to relevant representations and objection notices from the Police

What is a relevant representation?

These are written representations, about the likely effect of the grant of an application for, or variation to, a premises licence or club premises certificate, on the promotion of the licensing objectives. Responsible authorities and interested parties, such as residents, make representations regarding licensing functions. To be considered relevant, representations must have regard to the potential impact of the licensing determination on the promotion of the licensing objectives.

### THE FOUR LICENSING OBJECTIVES ARE:

- The prevention of crime and disorder
- Public Safety
- The prevention of public nuisance
- The protection of children from harm

For a representation to be relevant it must be centred around the likely effect of the application on the promotion of one or more of the four licensing objectives.

What is the policy aim?

When determining an application for a premises licence, an application for a licence review or the granting of a personal licence, the licensing authority must have regard to relevant representations or objection notices (in the case of personal licence applications) from the police.

This act strengthens the weight that licensing authorities must give to police representations (including those voiced by the police at a hearing) and objection notices by amending the statutory guidance to require licensing authorities to accept all representations and notices and adopt all recommendations from the police, unless there is clear evidence that these are not relevant.



#### Reducing the burden of proof on licensing authorities

#### What is burden of proof?

When making decisions on new and existing licences, and fulfilling their licensing responsibilities, licensing authorities are currently required under the Licensing Act 2003 to demonstrate that these decisions are 'necessary' for the promotion of the licensing objectives (as above) in their local area.

The requirement to demonstrate that their actions are 'necessary' places a significant evidential burden on the licensing authority to prove that no lesser steps would suffice for the promotion of the licensing objectives in the local area. This is a consequence of statutory reference to actions having to be 'necessary' and which is therefore reflected in statutory guidance, and has become custom and practice. This guidance states that licensing authorities should ensure that any conditions that they impose are only those which are necessary for the promotion of the licensing objectives, which means that they must not go further than what is needed for that purpose.

What are the changes to be made in the new act?

The wording has been amended throughout the Licensing Act 2003 to highlight the new evidential threshold which licensing authorities must meet when making licensing decisions by requiring that they make decisions which are 'appropriate' rather than necessary for the promotion of the licensing objectives. This will, for example, give licensing authorities greater power to tackle irresponsible premises.

## Enable licensing authorities to suspend licences due to non-payment of fees

Purpose

The government is committed to reducing the burden and bureaucracy of licensing and will strike the right balance between the requirements on businesses against the cost to the taxpayer and helping the police and other enforcement agencies address alcohol related crime and disorder. This policy will ensure that licensing authorities do not face additional costs as a result of licence holders not paying their annual fees.

#### What changes are made in the new Act?

Licensing authorities will be able to suspend licences due to non-payment of fees therefore providing a much stronger incentive for businesses to pay their fee in a timely manner and save licensing authorities the time and cost of pursuing non-payment. This measure will not impact on responsible businesses that pay their licence fees on time.

There will be a grace period of 21 days for licence holders to pay their fee. The licence will be reinstated as soon as the fee is paid and the licensing authority must notify the licence holder when their licence has been reinstated.

1.6



## I.V PREMISES LICENCE CONDITIONS

Conditions can be added to your premises licence either voluntarily by way of your operating schedule when submitting a new application or full variation, or by negotiation or applied at the licensing sub-committee hearing.

Once on the licence conditions can only be removed by seeking a variation to the licence so if they are applied at the time of the grant you should consider whether they are so onerous as to require an appeal to be made to remove them.

## I.VI LICENSING COMMITTEE HEARING ETIQUETTE

## If you are required to attend a committee hearing please accept the following guidance:

- Wear smart business attire if possible.
- When entering or leaving the committee room, do so as quietly as possible.
- Mobile phones must be switched OFF AT ALL TIMES, not just left on silent.
- Never walk across a committee room or in front of the committee whilst it is conducting business.
- Be ready to stand when the councillors enter or leave the committee room but be guided by your advisor as to whether it is necessary or not.
- Do not talk or make comments whilst the committee is dealing with business.
- Pay attention and listen carefully to what is being said.
- Answer all questions honestly and succinctly.
- Be ready to stand when addressing the Committee but be guided by your advisor as to whether it is necessary or not.
- When addressing individual committee members use the title Councillor and if possible their surname which is usually on display.
- Always look at the committee when answering questions, even when the questions are being asked by someone else and speak clearly.
  - No eating or drinking is allowed in the committee room except for water made available to you.
    - At the close of your business, please say 'thank you' to the committee.

## **I.VII THE PREMISES LICENCE**

Your premises licence is in two parts :

## The licence - part A

## The summary - part B

It is a legal requirement that the summary part B or a certified copy - a copy made by a solicitor - is prominently displayed at the premises for customer inspection at all times when the premises are open.

It is also a legal requirement that the original licence certificate part A or a certified copy is kept at the premises, displayed clearly within the shop floor area and is available for inspection at any time upon request by a police constable or a local authority licensing officer.

Further, it has to be confirmed in writing by the licence holder who at the premises is responsible for the licence or the certified copy of it.

It is our recommendation that you obtain certified copies of your licence summary part B, and display these in the premises whilst keeping the master copies within section VIII of your licensing manual.

You will need to surrender your master licence and summary with your application to the licensing authority if you are making any variations, including changing the DPS.

Your premises licence does not have to be renewed but there is an annual licence fee that has to be paid to the issuing authority, on the anniversary of the date of issue. The premises licence lasts for the life of the business.

## **I.VIII PREMISES SCALE PLAN**

Your premises plan normally drawn at a scale of 1:100 should be kept in section 8 of the manual for reference.

This is the approved plan and the layout should be adhered to as closely as possible.

Any proposed refit may have to be preceded by an application for a variation to the plans as they form part of your licence.

Please feel free to notify RB Retail & Licensing Services Limited of any changes required enclosing copies of both the existing and the new plan in order that we can advise on the action you should take.

Please also keep any amended plans in this manual.



## I.IX DESIGNATED PREMISES SUPERVISOR (DPS)

For the site to sell alcohol there must be a designated premises supervisor (DPS) who must hold a personal licence. If the DPS ceases to carry out that role at your site or their personal licence is suspended or forfeited you are legally required to

## **STOP SELLING ALCOHOL IMMEDIATELY**

until a replacement DPS is formally notified by way of variation to the Licensing Authority which issued your premises licence.

You can either notify RB Retail & Licensing Services Limited straight away or apply yourself with the details of the person you wish to replace the existing DPS and provide a signed DPS consent form from that person in order that the DPS variation can be applied for. The applicant must be a personal licence holder in order to be able to commence trading immediately having made the variation application. If the applicant is not, you can still complete the variation in their name but you cannot commence trading until the the applicant holds a personal licence.

If the applicant does not hold a personal licence he/she must be in possession of an accredited qualification such as the **APLH Award for Personal Licence Holders** in order to apply for a personal licence. A personal licence will not be issued without such a qualification. Please contact RB Retail & Licensing Services Limited for the next available APLH course dates in your area. Enclosed is the DPS consent form that needs to be completed and signed by the applicant in order for RB Retail & Licensing Services Limited to make the necessary variation application - if the applicant has a personal licence we will complete all the other documentation as necessary.

## **I.x DPS VARIATION**

An application to vary the DPS is made to the licensing authority which issued your premises licence and is supported by payment of a fee plus the variation application form and the consent form signed by the proposed DPS, who must be a personal licence holder for the variation to take effect.

## If the new DPS is not a personal licence holder alcohol sales cannot be made at the premises until the personal licence has been issued.

In order to vary the DPS the enclosed form (pages 3.47 & 3.48) **MUST** be signed by the applicant otherwise the application will be rejected - it cannot be signed by a third party on the applicant's behalf.

The variation cannot take place unless and until the applicant has been granted a personal licence.

The application can be deemed to have immediate effect upon receipt by the licensing authority, providing the forms have been filled in correctly and the full payment made. It is always advisable to obtain a proof of posting should a query arise.

Sales of alcohol must be suspended if there is not a current DPS or that person is not a personal licence holder. It is not enough to have a Personal Licence Holder if there is not a DPS in place.

You do not need a DPS if you do not sell alcohol.

## I.XI VARIATION GUIDANCE

### • FULL VARIATIONS

Other than the re-issue of the plan as part of the summary with minor detail changes, or the inclusion of pre-agreed conditions many other variations are dealt with almost as though they were a new application.

Plans have to be provided marked to show the relevant requirements at a scale of 1:100. Any other scale must be agreed with the local authority licensing department in advance of an application being submitted.

The variation application form and payment based on the rateable value as with the full application must be sent with the plans to the licensing department of your local authority together with a copy of the blue A4 notice that you display on your premises for 28 days from the first day after receipt of this application by the local authority. The application also must be advertised in a newspaper circulating locally within 10 working days of the date of submission and proof of publication has to be sent to the licensing department.

The whole of the variation application pack must be copied to all the responsible authorities in the area in which the premises is situated, the list being available from the licensing department of your local authority.

Once the 28 days are up, if there have been no representations, you have the grant.

If there are representations the application is dealt with in exactly the same way as though it were a new application, as covered elsewhere in this manual.

### • THE VARIATION

The meaning of the word 'variation' in this process covers changes made to your premises licence. This can be to change the hours you trade your licensable activity - alcohol sales or late night refreshment - or indeed changes to add a licensable activity or major change to the structure of your premises. Some can be made via a minor variation others will require a full variation application to be made.

### • **OPENING HOURS**

Once a premises licence has been issued you should only trade the opening hours specified on it or within those opening hours - you potentially commit an offence if you trade for longer hours than those shown on the schedule of your licence. Interpretation can differ from local authority to local authority, please call RB Retail & Licensing Services Limited for further guidance.

The hours may be varied or extended by making an application to your licensing authority to vary them - contact RB Retail & Licensing Services Limited for further details.

### • LICENSABLE HOURS

You must seek to vary your premises licence if you wish to extend your hours for any licensable activity. If you wish to trade fewer hours then you do not have to apply or advise the local authority.

### • LICENSABLE ACTIVITIES

The premises licence specifies the licensable activities granted for the premises named which can include :

Sale of alcohol for consumption either on, off or on and off the premises.

**Provision of regulated entertainment,** which includes performance of a play, exhibition of a film, indoor sporting event, boxing or wrestling, entertainment, performance of live music, playing of recorded music and performance of dance.

**Provision of late night refreshment** - only required if you trade hot food or drink between 23.00 hrs and 05.00 hrs.

The precise details, and in particular the hours of the licensable activities you are licensed to provide, are set out on your premises licence and summary. You commit a criminal offence if you allow licensable activities to occur on your premises either without a licence, outside of your permitted hours, or if you breach a licensing condition.

Should your circumstances alter and you wish to change these hours or licensable activities this is done by making an application to vary your licence - contact RB Retail & Licensing Services Limited for further details.

### • CHANGES TO THE PREMISES LAYOUT OR STRUCTURE

If you wish to refit or change your premises, dependant on the amount of work you intend to carry out you may have to seek a variation before you start work or, under certain circumstances, even make an all new application.

If you supply RB Retail & Licensing Services Limited with a set of your proposed plans before you are committed to commencing any changes we will advise on the best route to take to secure the appropriate permissions for them.

These could vary from a simple submission of a plan for reissue as part of the licence summary to an all new application - it all depends on the size of the project and the impact on the licence.

### MINOR VARIATIONS

As of 29/07/09 it has been possible to make small changes to your premises licence or club premises certificate through the Minor Variation process. This process is cheaper, easier and quicker than the full variation process.

<u>The test for whether a proposed variation is 'minor' is whether it could impact</u> <u>adversely on any of the four licensing objectives.</u> (These are: the prevention of crime and disorder; public safety; the prevention of public nuisance; and the protection of children from harm).

The expectation is that the process will be used for changes such as:

- small changes to the structure or layout of a premises
- the addition of authorisation for late night refreshment or regulated entertainment (such as live music, performance of plays or film exhibitions)
- reduce licensing hours
- revisions, removals and additions of conditions (this could include the removal or amendment of out of date, irrelevant or unenforceable conditions, or the addition of volunteered conditions).



The Minor Variations process **<u>cannot</u>** be used to:

- add the retail or supply of alcohol to a licence
- extend licensing hours for the sale or supply of alcohol at any time between l1pm and 7am
- increase the amount of time on any day during which alcohol may be sold by retail or supplied
- extend the period for which the licence or certificate has effect
- transfer the licence or certificate from one premises to another, or vary substantially the premises to which it relates
- specify, in a premises licence, an individual as the premises supervisor
  - add the sale by retail or supply of alcohol as an activity authorised by a licence or certificate; or
  - dis-apply the mandatory conditions relating to a designated premises supervisor (there is a separate process by which community premises can apply for this).

A licensing authority upon receipt of an application for a minor variation needs to consider whether the application if granted will impact adversely on the four licensing objectives.

Generally if the authority thinks it may the application will not be accepted, the applicant will therefore have to submit a full variation / new application.

It is important to note that the notice period advertising this application is shorter than a full application at 10 working days and does not need to be advertised in a newspaper. There is no automatic right to a hearing should representations be received by the local authority as there is with full variations and new applications, however the licensing authority must take relevant representation into account before making their decision no more than 15 working days after receipt of the minor variation application.

Should you require assistance regarding variations please contact RB Retail & Licensing Services Limited.

## **I.XII TRANSFER OF PREMISES LICENCE**

The 2003 Act provides for any person who may apply for a premises licence, which includes a limited company, to apply for a premises licence to be transferred to them. Where the application is made in writing, the applicant must give notice of the application to the chief officer of police. The responsibility to notify the DPS is with the applicant.

Should the police raise no objection about the application, the licensing authority must transfer the licence in accordance with the application, amend the licence accordingly and return it to the new holder.

## I.XIII WHEN A LICENCE LAPSES

Where the premises licence lapses (because of death, incapacity or insolvency of the holder etc.) contact RB Retail & Licensing Services Limited who will then seek legal advice on your behalf.

© RB Retail & Licencing Service

## I.XIV PERSONAL LICENCE

A "personal licence" means a licence which - (a) is granted by a licensing authority to an individual, and (b) authorises that individual to supply alcohol, or authorise the supply of alcohol, in accordance with a premises licence.

The licence is granted after an application is made to the local authority area that in which the applicant normally resides.

Should the applicant have a relevant conviction for an offence committed in the UK or abroad then the police can object to the application. The local authority licence sub-committee would convene a hearing to decide upon the application.

The licence once granted lasts indefinitely - lapsing either upon surrender by the holder, death of holder or revocation by the issuing authority or the courts.

A personal licence can be revoked should a licence/or other relevant offence be committed.

In order to be a Designated Premises Supervisor (DPS) an individual must hold a Personal Licence.

Should a Premises Licence holder who is not a Personal Licence holder wish to trade alcohol they must have at least one Personal Licence Holder who is normally in day-to -day charge of the premises who is also the DPS.



## SECTION II (2): Operational Guidance







## II.I ALCOHOL STRENGTHS AND EFFECTS

• All members of staff should have a basic understanding of how alcoholic drinks such as wine are classified and labelled according to their strength, as well as the effect alcohol has on people

• The strength of an alcoholic drink is measured by its percentage (%) alcohol by volume (abv)

- An alcohol-free drink is one with an abv of no more than 0.05%

a staff copy of the product guide should be made available at all times to aid staff in assisting customer selection and boosting their confidence in knowledge of the product - see section **V** 

abv is shown on labels as alc. %vol or just %vol

drinks just under 0.5% abv are not covered by licence control and may be freely sold anyone can buy an alcohol free drink and they are not subject to licensing law

- An intoxicating drink is one that contains more than 0.5% abv

intoxicating drinks and the licensing laws apply to their sale

low-alcohol drinks are still

packaged drinks with an abv of more than 1.2% must be labelled with their abv

it takes about 1 hour for 1 unit

of alcohol to be lost from the

• One unit of alcohol is 10 millilitres of alcohol (or 8 grams in weight)

A low alcohol drink is one that

contains no more than 1.2% abv

• The speed of take up of alcohol in the body is effected by different things

- how much you drink
- your weight
- your sex

body

.

•

## what you have eaten

## II.II LEGAL MATTERS / BEST PRACTICE

There are legal requirements covering licensable activities including the sale of alcohol that have serious penalties if not adhered to and this part of your business needs to be effectively controlled at all times.

It is imperative that should an alleged breach of the law occur you obtain legal advice **<u>immediately</u>** which RB Retail & Licensing Services Limited can arrange for you.

© RB Retail & Licencing Service Limited



### Legal requirements

• The sale of alcohol can only be made from premises with the benefit of a premises licence, temporary event notice (TEN) or club certificate allowing that licensable activity

• Sales of alcohol can only be made by personal licence holders or those staff authorised to do so by a Personal Licences Holder/Designated Premises Supervisor

• It is an offence for somebody under 18 to sell alcohol unless authorised by a personal licence holder, however best practice dictates that no under 18 should sell alcohol

• The premises licence is granted in perpetuity unless the licence holder (if a person) dies or is made bankrupt or if a limited company which subsequently goes into liquidation, but it can be transferred to a new owner who can be a company, partnership or individual within a limited timeframe

• The premises licence can cover several licensable activities

Are there any annual charges?

even then sales can only be made if there is a personal licence holder named as the Designated Premises Supervisor (DPS) for those premises

RB Retail & Licensing

records should be kept of all staff authorised to sell alcohol and details of their initial and ongoing refresher training

should the previous premises licence holder die or become insolvent the new owner should take <u>urgent immediate</u> legal advice.

the sale of alcohol and the provision of regulated entertainment & late night refreshment.

there is an annual fee payable to the issuing authority on the anniversary of the initial grant which if not paid could lead to the suspension of your Premises Licence.

it is an offence to sell liqueur

chocolates to anybody under 16

• You do not need a licence to sell liqueur chocolates as long as they meet legal requirements

• All staff should read the training pamphlet, a copy of which is in this manual, in order to better understand their basic responsibilities

• If your licence has the condition that you use door supervisors they must hold an SIA (Security Industry Authority) licence a staff copy should be available at all times to help avoid underage and illegal sales and to provide support for staff

the same requirement applies to any security staff used - contact RB Retail & Licensing Services Limited for further details and training courses



• The concept of permitted hours no longer applies under the Licensing Act 2003.

• Each premises licence is issued individually based on the licensable activity applied for and the hours that that activity may be carried out.

• The detail of what activity is licensed, is to be found on the licence summary which must be displayed at the premises in such a manner that the public can inspect it at all times the premises are open.

• Premises Licences can be applied to permit consumption of alcohol on and/or off the premises

## RB Retail & Licensing Services Limited

24 hour sales can be applied for within England and Wales for consumption on & off the premises

all staff should be aware of the terms and conditions on the licence summary including whether consumption is allowed on or off the premises

the A4 pages of the original summary should be displayed near the door or in the alcohol area in a prominent position allowing public scrutiny at all times

ensure all staff are aware of the activities allowed including whether consumption is allowed on the premises or not, and if it is, any specific areas in which it is not

• Where the condition only allows for consumption off the premises the licence does not permit the consumption of alcohol on the premises ensure all staff are aware of the activities that are allowed and not allowed

• Anyone observed attempting to drink alcohol on premises where it is not allowed or in areas where it is not allowed must be stopped from doing so

ensure staff are properly trained in how to deal with these situations, including removing customers from the premises and police involvement if necessary

With the introduction of the Violent Crime Reduction Act 2006 which came into force on the 6.04.2007 a new offence was created of 'persistently selling alcohol to children'

This offence would apply when the same premises sold alcohol to children three times or more in a three month period, this was later amended to two offences in a three month period from the same premises. The maximum penalty is a £20,000 fine and suspension of the premises licence, there is no defence of due diligence.



• It is an offence to sell alcohol to anyone under the age of 18.

• It is also an offence for any person under the age of 18 to buy, or attempt to buy alcohol.

• All businesses selling alcohol should be adopting and operating either **Challenge 21** or **Challenge 25**. The customer must be asked for proof that they are over 18. Please speak to RB Retail & Licensing Services Limited regarding which scheme to adopt.

• If you have any doubts about how old a customer is, you must ask for proof of age.

• It is an offence for an adult to buy or attempt to buy alcohol for somebody under 18 (proxy purchasing).

• Notices advising the offence of selling to an under 18 and selling to an adult purchasing alcohol on behalf of an under 18 (proxy purchasing) should be displayed throughout the premises.

• If proof of age is not provided you must refuse to serve the customer and make a note of this in the Refusals Book.

• Challenge 21 or Challenge 25 requires all staff to seek evidence that customers who look under 21 or 25 (If unsure check with RB Retail & Licensing Services Limited) are aged over 18 or refuse the sale.

• Challenge 21 or 25 Builds in either a three or eight year buffer in judging customers ages and must be applied at all times - no id no sale.

## RB Retail & Licensing Services Limited

variable punishment from fixed penalty notices up to a £5000 fine or a £20,000 fine if convicted of selling alcohol twice in a three month period

*punishable by fixed penalty notices and £1000 fine* 

CHALLENGE 21 or CHALLENGE 25 always ask for the appropriate proof of age.

• passport

- photo driving licence
- PASS accredited ID card e.g.
- Citizen Card

be aware that an offence can be committed when an adult requests an identical product after a refusal of a sale to somebody under 18 as it may be a proxy purchase.

ensure in-store signage is used effectively

staff should check the refusals book at the commencement of each shift and ensure it is used for each refusal

disciplinary procedures should be instigated by the store management if Challenge 21 or 25 is not applied in all relevant cases



• Other than age issues customers must also be refused service or even asked to leave the premises if they:

• All members of staff have a responsibility not to allow drunken or disorderly behaviour on the premises.

• If the customer refuses to leave then the police should be called

• The Refusals Book should be kept so that it is readily available to all members of staff at all times

#### II.III THEFT

• Shoplifting is mostly an opportunist crime so vigilance by you & your staff can be the biggest deterrent

• Watch out for suspicious behaviour and use eye contact to let customers know you have seen them

• Ensure that your CCTV system is functioning correctly and is sited for optimum effectiveness

• We recommend that spirits are located behind the counter

• Ensure that alcohol and other high value items are in secure storage and that the keys are also safely secured

• Security arrangements to prevent shoplifting are essential because of the desirability of alcohol due to the legal restrictions governing its availability

#### RB Retail & Licensing Services Limited

- appear to be intoxicated
- are violent
- are quarrelsome or disorderly

ensure staff are properly trained in the procedure of how to deal with this situation

do not get involved in any associated arguments or brawls

refusals books should be maintained in any areas where alcohol is provided keeping a log of payment made for proper control

ensure that staff are fully aware of the potential for shoplifting

involve other staff members if you are suspicious of somebody or a group of people

check the system regularly and complete any logs if required by conditions on the licence

for control and security

all back up stock to be locked away to help prevent opportunist thefts

ensure employees are aware that theft is a possibility once a person is denied service by staff via either a direct attempt or by proxy (an adult trying to buy on behalf of an under 18)





#### II.IV RIGHT OF ENTRY TO PREMISES

• Both the police and HM Revenue & Customs officers have the right of entry to any premises to carry out their enforcement duties

• HM Revenue & Customs officers may enter in order to check that the required tax on goods that you sell has been paid - excise duty for alcohol and tobacco products and VAT *police and local authority licensing officers have the right to ask for sight of the premises licence on demand* 

normally HM Customs and Revenue will be accompanied by a police officer at all times of the day when visiting premises especially outside of normal opening hours

#### **II.V STAFFING**

• Under normal circumstances staffing levels are not dealt with by the Licensing Act

a condition may be attached to the licence specifying staffing levels in order to satisfy the licensing objectives - these must be adhered to as they are conditions of the licence - contact RB Retail & Licensing Services Limited

#### **II.VI PROSECUTION**

• If you do sell alcohol to a person under the age of 18 years you are liable to:

• Be aware that enforcing authorities can and will conduct test purchases using underage children

• In cases of underage sales the only evidence needed for a prosecution is that:

• The person selling the alcohol has only limited potential defences:

 a fixed penalty notice or
 a substantial fine and a possible premises licence revision as well as possible revocation of your personal licence

always use Challenge 21/25

- an actual sale was made
- the buyer was under 18

'... where he believed that the person was over 18; and that either he had taken all reasonable steps i.e asked for acceptable identification to establish the person's age or that nobody could reasonably have suspected from his appearance that the person was under 18'

# RB Retail & Licensing



The person charged by reason of the act or default of another has a defence if he can prove he `... exercised all due diligence to avoid the commission of an offence...'

All legal requirements and restrictions referred to must be fully complied with by you and your staff to avoid prosecution and the associated penalties properly train your staff, carry out regular refresher training and maintain comprehensive records of all of your training to sell alcohol

#### Late Night Refreshment

• You must have a premises licence specifying LNR as a licensable activity if you sell hot food or hot drink after 23.00 hours and before 05.00 hours

#### **Regulated Entertainment**

• You must have a premises licence specifying the entertainment you are providing

*it is a criminal offence to provide hot food or hot beverages between 23.00 & 05.00 hours without a licence see section VI.I* 

*it is a criminal offence to provide regulated entertainment without the appropriate provision on your licence - see section VI.II* 

#### **II.VII NEW MANDATORY CONDITIONS**

In April 2010 a new mandatory code was issued by the Home Office for all alcohol retailers in England and Wales.

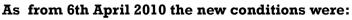
Schedule 4 of the Police and Crime Act 2009 amends the Licensing Act 2003 giving the Secretary of State the power to impose up to nine mandatory conditions in relation to the supply of alcohol.

The new mandatory licencing conditions apply to all existing and future premises licences which authorise the supply of alcohol and came into force in April 2010 two further conditions became law in September 2010.

These conditions override any conditions already included in a Premises Licence or Club Premises Certificate, so far as they are identical to the existing conditions or inconsistent with, and more onerous than, the existing conditions. The new conditions will apply to every Licence and Certificate authorising the sale and supply of alcohol from the date this provision came into force.

As the new conditions are mandatory licencing conditions, any breaches are dealt with in the same way as breaches of existing conditions. Failure to comply with any condition attached to a licence or certificate is a criminal offence, which on conviction would be punishable by a fine of up to £20,000 or up to six months imprisonment or both.





- Ban irresponsible promotions
- Ban the dispensing of alcohol directly into the mouth.
- Ensure that customers have access to FREE tap water.

These conditions do not apply to Temporary Event Notice (TENS) or premises permitted to sell alcohol for consumption off the premises.

#### As from 1st October 2010

- Require an Age Verification Policy to be in place.
- Ensure that customers have the opportunity to choose small measures of beer, ciders, spirits and wine. [does not apply to TENS]

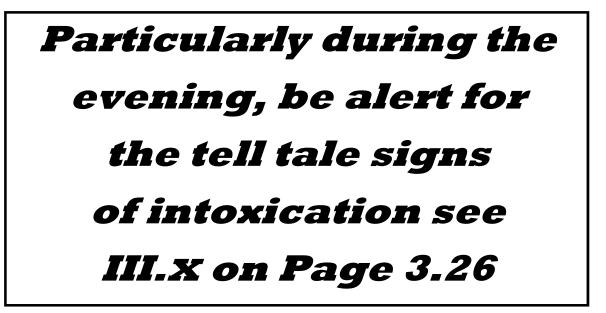
All the above conditions will apply to the on-trade whilst for shops and supermarkets (the off-trade) only the age verification conditions will apply to them.

#### **II.VIII GROWING POLICE CONCERN REGARDING PRE-LOADING**

Pre-Loading is a term used to describe drinking at home before visiting town for a night out.

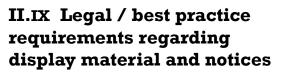
A recent Liverpool John Moore's University study on pre-loading surveyed 380 young people aged 18 to 35 on a night out in a large city centre in the north-west of England. Over a quarter (26.5%) of women and one in five (15.4%) men questioned had pre-loaded before going out. Those who drank before going out were over four times more likely to drink more than 20 units on a usual night out. To put that amount into context, the government advises that women should not regularly exceed 2-3 units which is equivalent to a 175ml glass of 13% wine http://www.drinkaware.co.uk /facts/alcohol-facts-and-information/wine) and that men should not regularly exceed 3-4 units (equivalent to a pint and a half of 4% ABV [alcohol by volume] beer).

• Beware if your premises are located near nightclubs or nite spots and groups of customers arrive to purchase alcohol.



ensure compliance with all statutory requirements

2.9



• The Licensing Act 2003 requires that you prominently display the original copy of your Part B Summary of your Premises Licence on the premises at all times the premises are open for business so that it can be readily inspected by members of the public at any time - see section I for full details

do your staff have access to

the original license in your

absence for compliance

purposes?

RB Retail & Licensing

• The Act requires that the original licence itself - Part A - is available for inspection by licensing officers of the authority or a police constable at any time on demand

• The notices endorsed by the Home Office and provided by the Retail Alcohol Sales Group - RASG - should also be displayed throughout the premises

• Many licensing authorities require that other notices are displayed on the premises

These may include

examples are enclosed (at Section II.X) and we strongly recommend their use, they may also be included as a legally enforceable condition on your premises license.

check with your licensing authority to ensure compliance

- their own age verification scheme notices
- Pass accredited Proof of Age Scheme
- hours for licensable activity
- staff notices & reminders

must be displayed at the point

of sale to ensure compliance

• You must display an A3 notice indicating it is illegal to sell tobacco products to anyone under 18

• Other legislation may apply to your premises which requires notices to be displayed





# .x Statutory / best practice notices



If you look under 21 please do not be offended if we ask you for proof of age when you buy alcohol.

Acceptable forms of ID:

- Cards bearing the PASS hologram
- PASS
- Photographic
  - Driving Licence
  - Passport

## D-RINK AWARE.CO.UK

# UNDER 25?

Please be prepared to show proof of age when buying alcohol





drinkaware.co.uk

It is a criminal offence to buy alcohol on behalf of a child.

# You could face a £5000 fine.



drinkaware.co.uk

Under the provisions of the Licensing Act 2003, it is an offence for persons under 18 years to purchase or attempt to purchase alcohol. It is also an offence for anyone to purchase or attempt to purchase alcohol for someone under 18 years.



# **Acceptable Proof of Age**

RB Retail & Licensing Services Limited

# **PROOF OF AGE CARDS**

### AGE RESTRICTED SALES

If there is any doubt about a persons age you are required to ask them to prove their age or you must refuse the sale

The following forms of ID are acceptable





# **SECTION III (3) : Training**

© RB Retail & Licencing Service Limited

Revised MARCH 2021



#### **III.0 THE TRAINING REGIME**

All on-site staff must read the training material provided and then satisfactorily pass the subsequent written test before being allowed to sell alcohol.

It is important that Section III is fully understood, should a staff member not satisfy the Designated Premises Supervisor (DPS) that they understand Section III then the DPS should not authorise that staff member.

#### <u>THEY AND YOU ARE AT RISK OF PROSECUTION FOR</u> <u>MAKING UNAUTHORISED SALES.</u>

Refresher training must be undertaken at least on an annual basis before staff are reauthorised to sell alcohol and a number of refresher quizzes have been included to help in testing your staff's knowledge.

#### **DUE DILIGENCE PROCEDURE**

- Read Section III.
- Staff to satisfactory undertake questionnaire all questions to be answered correctly.

• Training Statement, to be signed by staff member and countersigned by Designated Premises Supervisor (DPS).

• Staff Authorisation sheet, to be signed by staff member and countersigned by Designated Premises Supervisor (DPS).

If felt appropriate, you may also wish to put your staff member forward to sit the APLH Award for Personal Licence Holders exam if there is a likelihood of them becoming a DPS in the future.

For further details please contact RB Retail & Licensing Services Limited.

All staff training must be recorded as well as individual staff authorisations to sell alcohol. You should complete both the enclosed alcohol training statement sheet and the authorisation record sheet (at IV.V & IV.VI). All staff should be issued with their own confirmation of having received their initial training, whether under this regime or any alternative proprietary system, keeping the originals for your own records.

All your current staff should be listed on the authority record and it should contain their signature as proof of their understanding of the training they have received and the responsibilities that they hold in the sale of alcohol. Subsequently as they are re-authorized to sell alcohol on a regular basis this should form part of the refresher training and they are indicating by signing the authority sheet again that they are still fully conversant with the rules relating to the sale of alcohol.

New staff should then be added as they join, subsequently signing again on a regular basis thereafter, after each refresher.

The alcohol training and authority sheets are designed for quick reference by any of the authorities which may visit your store, and for you to identify and maintain all training requirements. As such they should be filed in the appropriate section in this manual (at section VII).

#### RB Retail & Licensing Services Limited



#### **III.I UNDERSTANDING THE LICENSING OBJECTIVES**

All licence applications must comply with four objectives, namely:

- The prevention of crime and disorder
- Public safety
- The prevention of public nuisance
- The protection of children from harm

The example below refers to both new and full variation premises license applications.

#### **CRIME AND DISORDER**

A local authority, may take into account and recognise that certain criminal activity or associated problems may be taking place or have taken place either within specialist premises or in the vicinity, despite the best efforts of the staff at the premises. In such circumstances, the council is empowered to take any necessary steps to remedy the problems. Its role is to promote the licensing objectives in the interests of the wider community rather than determine guilt or innocence of individuals. Such issues are for the courts of law.

Problems could include - anti social behaviour in the vicinity or past problems with the premises and or people involved/working in the business.

#### PUBLIC SAFETY

The council, as the licensing authority, should not take into account any issues that are dealt with in other legislation, such as public health, cleanliness or hygiene.

Problems covered include - overcrowding (leading to an increased risk of violence or to the safety of people in the premises); fire issues; anyone being hurt or having an accident in any premises.

The public safety objective is concerned with the physical safety of staff, visitors and customers using the relevant premises and not with public health.

As part of the application process, applicants must consider the impact of their premises in relation to the licensing objectives. They should consider implementing the measures listed below.

- The premises should comply with all statutory fire safety controls.
- The premises must comply with all food safety regulations.
- Provide disabled facilities and take reasonable steps to change their practices, policies or proceedures or provide a reasonable alternative method of making their services available to disabled people.

Health and safety issues such as:

- falls from height
- slips and trips
- manual handling
- slips on wet or food contaminated floors
- being struck by something (such as sharp knives or falling objects)
- machinery.

#### THE PREVENTION OF PUBLIC NUISANCE

The issues mainly relate to noise nuisance, light pollution, noxious smells and litter arising from licensable activities at the premises.

#### THE PROTECTION OF CHILDREN FROM HARM

This objective relates to the protection of children from moral, psychological and physical harm. This includes protecting them from early exposure whilst visiting this premises to:

- strong language
- sexual expletives
- adult entertainment
- drinking alcohol
- smoking
  - drug taking
- gambling
- violence

© RB Retail & Licencing Service Limited

#### **III.11 BUSINESS LICENSABLE HOURS**

You can carry out the sale of alcohol during the following period:

Write in book your hours / licensable activities

Note: the penalty for selling outside permitted hours is substantial - max  $\pounds 20,000$  fine and/or six months imprisonment plus a possible licence review.

#### **III.III CONSUMPTION OFF THE PREMISES**

A condition of your premises licence is that sales are made for consumption off the premises only. This means that customers **MUST NOT** consume alcohol on the premises. Therefore you must ensure that customers **DO NOT DRINK ANY ALCOHOL**:

- In the premises
- On any forecourt the business operates
- In their car whilst parked on any premises forecourt
- E.G. The licenced business is a petrol forecourt shop

#### **III.IV CONSUMPTION ON THE PREMISES**

Businesses that sell alcohol for consumption on the premises are known sometimes as "On Licenses" as opposed to "Off Licenses," which include convenience stores and supermarkets whose customers must not consume alcohol purchased within the confines of the shop.

On Licenses are more commonly known as Public Houses (Pubs), Night Clubs, Bars and Restaurants.

Special care must be taken as the risk of customers becoming intoxicated is a real possibility, so staff should be trained to be vigilant and to be prepared to refuse service as and when the point of apparant intoxication is reached.

Useful tools such as CCTV, refusal logs, incident books, notices regarding Challenge 25 are all good due diligence procedure measures but consideration also needs to be given to the employment of SIA (Security Industry Association) registered door supervisors/trained staff & drug searching and drug disposal polices/training. A risk assessment prior to commencement of business should be undertaken to identify the level of security awareness required.

It is also wise to consider the wider community who could be affected by rowdy customers leaving On Licence premises late at night - so the provision of taxi services (who do not slam doors or honk horns) are also important in the quick and effective dispersal of patrons at night.

Late night music and dancing is another factor these types of premises should consider specifically when dealing with the effective damping down of noise emanating from these venues that may affect the local residents, therefore the keeping of doors/windows closed during licensable activities is a responsible and sensible measure to take.

© RB Retail & Licencing Service Limited

#### DEFINITIONS OF VARIOUS TYPES OF ON LICENSES PREMISES

#### **ON LICENCE PREMISES INCLUDING FAST FOOD PREMISES**

Many on licence premises have licensed external areas where particular care must be taken to ensure residential neighbours are not be affected by excessive noise emaniating from patrons' use of there facilities - normally premises are conditioned with limited hours and other associated provisions for these licensed garden areas.

#### A FAST FOOD PREMISES THAT MAY OR MAY NOT SELL ALCOHOL FOR CONSUMPTION ON OR OFF THE PREMISES

Fast food premises which operate after 23.00 hours and before 00.50 hours the following morning need a late night refreshment licence (LNR) to provide late night refreshment either by way of take-away food or by eating the purchased food on the premises.

These types of premises are in general more likely than restaurants to lead to people remaining on the streets. Police generally comment that if no fast food premises were available people would be more inclined to disperse, and in retaining people until a later hour fast food premises could potentially undermine a timely dispersal of late night revellers. It is possible that these premises could be attractive to persons who have been drinking elsewhere. Licensing authorities consider that seeking to minimize the number of people on the street late at night, through rapid dispersal, especially those who have been drinking, is fundamental to promoting the licensing objectives of the prevention of crime and disorder, public nuisance, and public safety. Some councils come to this view despite the benefits which may be offered by well run fast food premises in terms of security, staff, CCTV, toilets, and the provision of a safe environment in which to wait until transport is available.

This type of business if not properly controlled can cause food waste and litter on pavements as well as noise nuisance.

#### **B. RESTAURANTS**

A restaurant is normally defined as premises (a) in which customers are shown to their table, (b) which provide food in the form of substantial table meals that are prepared on the premises and are served and consumed at the table using non disposable crockery, (c) which in some cases do not provide any take away service of food or drink for immediate consumption, and (d) where intoxicating liquor shall not be sold, supplied, or consumed on the premises otherwise that to persons who are bona fide taking substantial table meals and provided always that the consumption of intoxicating liquor by such persons is ancillary to taking such meals. The sale and consumption of alcohol prior to such meals may be in a bar area but must also be ancillary to the taking of a substantial meal.





#### C. PUBLIC HOUSES AND BARS

A variety of pubs and bars are part of a local areas appeal and contribute towards its character and they provide for residents as well as people working in and visiting the locality. They also provide venues for live music which, aside from its cultural benefits and enjoyment by customers, often has a positive effect on licensing objectives. However, premises that primarily serve alcohol, with or without the provision of any ancillary playing of music, can give rise to public nuisance for residents and other local businesses, particularly where there is a concentration of such premises. This is principally due to noise from the premises and from patrons when they leave. Pubs and bars present opportunities for crime and they can also give rise to disorder.

A pub is a premises where traditionally a customer usually went for the consumption of alcoholic beverages only, although nowadays customers are just as likely to want a hot meal with or without alcohol - it is also common for such establishments to be kown for vertical drinking (consumption of alcohol standing up). Customers are served from the bar area and unless there is food served there is normally no waiting staff. Pubs are found in rural, surburban and town centre environments.

A bar however tends to be located in built up areas such as town centres and can be quite upmarket in terms of its targeted clientele and therefore prices reflect the branding. Typically the premises will offer a range of wines, speciality brews, mixed drinks, ice shots, fruit punches and cocktails. Bars tend to be themed and utilise the themed environment to attract younger customers.

#### SUGGESTED CRIME PREVENTION AND EFFECTIVE MANAGEMENT CHECKLIST FOR AN OFF LICENCE PREMISES

#### Links to health and safety policy and legislation:

- Is there a written Health and Safety Policy for the premises?
- Is there a written Risk Assessment?
- When was it last carried out?

#### Incident logs - Crime & Disorder incidents to be recorded

- Is there an incident log in operation?
- Is the incident log avaiable for inspection?
- Within your premises, where are your crime hotspots?





#### Staff training - training to resolve identified risks

- Are all staff trained to recognise aggressive or suspicious behaviour?
- Are all staff requested to approach customers about unattended property?
- On busy nights, are staff employed to warn customers about leaving property unattended?
- Do door Supervisors (if any) attend staff training days?
- Is there a record of staff training?
- Do staff sign a training attendance record?
- Who is responsible for company policy on staff training?
- Do the tills have an age prompt to remind staff to ask for I.D. for persons who appear to be under either 21/25 years of age, dependent on the age verification scheme adopted.

#### **Staffing levels**

- What are your minimum and maximum staffing levels?
- How are they decided?

#### **Design of premises - Re Crime Prevention**

- How many points of entry are there?
- Are the entry points monitored?
- Is there a Police response alarm?
- Do staff carry panic buttons?
- Is there a panc button in cash office?
- How is capacity monitored?
- Are the tills positioned, so staff face customers?
- Is cash stored on the premises?
- Is there a cloakroom?
- Does the cloakroom offer free hand luggage storage?
- Is the cloakroom facility advertised?
- Can the toilets be monitored easily?
- Are cupboards & drawers within the toilet kept locked?
- Are the cisterns boxed in and secure?
- Are there any flat surfaces?
- Do toilet cubicle doors have a gap at top and bottom?

#### Managing the effects on the local environment

- Ensure drinking glasses remain in the licensed area of the premises
- Are noise levels within legal limits? (To be set by EHO)
- Ensure that pedestrians & vehicles are not affected
- No rubbish on street
- Correct use of CCTV
- Are staffing levels adequate to monitor outside drinking?
- What links do you have with local residents?
- What steps are taken to minimise disruption when people are leaving?



#### Positive Customer care - appropriate complaint procedures

Is there a Positive Customer Care Policy?

#### CCTV

- Has the venue got CCTV?
- Do high-resolution cameras cover all entry/exit doors?
- Does CCTV cover the cash office door?
- Is there a written operational requirement for the CCTV?
- Where is the CCTV video recorder stored and is it in a secure place?
- Which members of staff have access to it?
- Are the video recordings kept secured in a secure place?
- Is there a record of CCTV maintenance?
- Is there a record of the tape changes?
- How many discs do they use?
- How often are they renewed?
- Does the CCTV cover external areas?
- Has the CCTV system a dedicated operator?
- Is the system operated in accordance with General Data Protection Regulation (GDPR) and Registered with the Information Commissionor's Office (ICO).

#### **Access Control**

- Who is responsible for supervising security staff?
- Is there a written access policy?
- Is the queue supervised outside the venue?
- Is the queue supervised at the cloakroom?
- Is a record kept of door staff working on each day?
- Are personal details of security staff kept?

#### **Crime Prevention**

- Is crime prevention literature displayed?
- Is there a company policy regarding the display of crime prevention material?
- Who is in charge of the policy?
- What crime prevention initatives are in place?

#### **Outside eating & drinking**

- Does the venue allow outside drinking?
- Has the venue got a street `tables and chairs' licence?
- How are customers supervised outside?
- Is crime prevention literature displayed outside?
- Have any crime prevention measures been implemented outside?
- How are risks assessed regarding passing pedestrians and traffic?
- Are staff trained to supervise those outside?



- How are numbers of persons outside controlled? (Capacity)
- Are tables and chairs taken in when not in use to prevent them offering opportunities for being used in crimes and disorder?

#### **Drugs and Weapons**

- Does the premises have a search policy?
- Are notices prominently displayed explaining the policy?
- Do security staff patrol inside the premises?
- Are staff trained in identifying problems within the venue?
- Are efforts made for close supervision of toilets and poorly lit areas?
- Are police informed of seizures?
- Are seizures correctly documented?
- Has the premises been supplied with self-sealed property bags and plastic weapon containers?
- Are door staff trained in how to deal with weapons/firearms?
- Do management/staff keep written notebooks for `original notes'?
- Has the venue provided a searce arch and/or provided search wands?
- Are door staff registered?
- Does the venue provide local police with a risk assessment one month in advance regarding external events?
- Does the premises enter into contractual agreements with outside promoters?
- Are police contracted before such agreements are signed?

#### **Admission of children**

- Ensure door supervisors are trained and empowered to deal with underage drinking.
- Put in place robust systems to monitor and control the access of young people
- Have a policy statement to deal with underage access which should include reference to the use of approved `Proof of Age' schemes which include photo identity cards as in the PASS scheme
- Display of Policy on checking of age



#### **III.V STAFF AUTHORISATION**

Under the terms of the grant of the premises licence:

It is an offence for a person to serve alcohol to anybody unless you have been authorised to do so by a personal licence holder It is an offence to sell alcohol to anybody from premises without a premises licence and/or without a named Designated Premises Supervisor who is in possession of a personal licence.

#### **III.VI UNDER-AGE SALES**

It is an offence to sell alcohol to anyone under the age of 18, or to anyone purchasing alcohol on behalf of someone under the age of 18.

It is an offence for any person under the age of 18 to buy or attempt to buy alcohol.

It is an offence for anybody under 18 to sell alcohol unless

authorised to do so by a responsible person. Responsible person are defined as:

- The holder of the premises licence
- The Designated Premises Supervisor (DPS) if any, for the Premises Licence
- An individual aged over 18 authorised (ideally in writing) to sell alcohol for consumption off the premises by either the Premises Licence Holder or the Designated Premises Supervisor.

It is an offence to allow alcohol to be served to someone under 18 if the staff member could have prevented it. If a Challenge 21 or Challenge 25 scheme is adopted as a condition of the licence then each customer wishing to purchase alcohol who is unknown to the cashier serving as a person who is over 18 years of age must be asked for satisfactory identification to prove their age. If they cannot or are not asked then the cashier may be committing an offence should the condition wording be specific in this regard.

If a customer looks under 21 (or under 25) they **MUST** be challenged to prove that they are over 18 by producing photographic proof of age which must include a photograph and state the full date of birth of the customer. The only forms of proof of age that we will accept are:

- A passport
- A photographic new style driving licence
- A PASS accredited Proof of Age ID card such as: the Citizen Card





Note: the penalty for the member of staff selling alcohol to an under aged person ranges from a fixed penalty notice to a criminal conviction and a substantial fine.

You must ensure that you are completely satisfied as to the customer's age BEFORE you make the sale.

Do not ask staff members or `take someone's word' that, they are over 18 and always use CHALLENGE 21 / CHALLENGE 25.

There are only limited defences if an under-age sale is made and the impact on the DPS or personal licence holder is dependent on who made and who authorised the sale; remember, the only evidence required to prove an under-age sale was made is the actual age of the child and proof that the sale was made.

If a member of staff makes an under-age sale they may be offered a fixed penalty notice of  $\pounds 90$  by which they admit their guilt. That is the end of the matter as far as the authorities are concerned with that individual; although disciplinary action could well follow from management as well as the premises licence being reviewed by the licensing authorities and/or the premise licence holder prosecuted if there are any underage sales.

Should the staff member deny this offence then contact RB Retail & Licensing Services Limited for further assistance.

#### III.VII TRAINING GUIDELINES REGARDING THE SALE OF AGE RESTRICTED PRODUCTS

If you work somewhere that sells age restricted products such as cigarettes and alcohol, please read these notes.

Responsible authorities such as Trading Standards understand it can be very difficult for you to judge the age of a young person, but if you sell age restricted products to someone underage you may commit a criminal offence.

The Licensing Act requires anyone selling alcohol to take steps to check a customer's age.

The following guidance is about the importance of making sure you always get proof of age when supplying or selling goods to young people who may not be old enough to legally buy the goods they want.

You must take all reasonable steps to comply with this law. This is called due diligence.





#### **DUE DILIGENCE PROCEDURE**

• Read Section III.

• Staff to satisfactory undertake questionnaire - all questions to be answered correctly.

• Training Statement, to be signed by staff member and countersigned by Designated Premises Supervisor (DPS).

• Staff Authorisation sheet, to be signed by staff member and countersigned by Designated Premises Supervisor (DPS).

Age restricted products and proof of age are inseparable!

#### SECTIONS

- a Introduction
- **b** Test purchasing
- c Age restricted products
- d How to check proof of age
- e Follow the guidelines
- f What the law says

#### a. Introduction

To protect children from harm and comply with the law, the vast majority of retailers take under age sales very seriously. Unfortunately, the few who don't often receive bad publicity, which affects the whole trade. There can be serious consequences for businesses, licensees AND individual members of staff. Penalties for breaking the law include substantial fines, loss of licences, even imprisonment. Individual members of staff can be taken to court and prosecuted. They could also lose their job.

Trading Standards & Police are amongst the responsible authorities who are consulted on licence applications under the Licensing Act 2003. If a licensee and the staff are not following the guidelines outlined in this booklet then these matters may be raised during the licensing process. Any evidence of under age sales can also trigger a review which could lead to loss of the Licence.

#### b. Test purchasing

Trading standards and the Police (sometimes together) check that the law is followed and can carry out test purchases of all age restricted products as part of their enforcement duties.

The test purchases are made with volunteer young people who are to look their age.



These test purchases follow procedures supported by the government. They are allowed as evidence of under age sales. Following these guidelines and asking for proof of age and receiving appropriate proof (asking by itself is not a defence), should make sure that you don't make an illegal sale.

Samples of `proof of age' are shown on the photocards poster in the support material (at II.X).

#### c. Age restricted products

These are some of the more common age restricted products and the age your customer must be to buy or get access to them:

AGE RESTRICTED PRODUCT	AGE RESTRICTION	
Alcohol products	18	
Cigarettes and tobacco products including from vending machines .	18	
Since 1st October 2015 it is illegal for retailers to sell electronic cigarettes or tobacco vapour		
products to underage persons	18	
Fireworks	18	
Knives, blades and axes (not including folding knives with blades under 3 inches long)	18	
Glue, solvents and lighter fuels, Butane & refills	18	
Liqueur Chocolates	16	
Lottery tickets and scratch cards	16	
Petrol/Diesel	16	
Adult Magazines	18	
Spray paints	16	
Video/DVD/Games	As shown on certificate e.g. 12, 15, 18	
Analgesics & medicines	Up to the discretion of the retailer	

By following the rules regarding age related products it will help you show you are taking 'all reasonable precautions and exercising all due diligence'. This is legal-speak to say that you must have behaved in a way that can provide a defence in law if an illegal sale takes place. You must be able to show that you are doing all that you possibly can to make checks. This is what the courts would look at should an illegal sale take place.

#### d. How to check proof of age ?

If a customer who looks under 21 (or under 25 dependent on which scheme you use) asks to buy an age restricted product, ask for one of the prescribed forms of proof of age and check it. If appropriate proof of age cannot be produced you must refuse the sale and make an entry in the refusals register.

You must only accept proof of age with date of birth and a photo. Remember to check that the photo matches the customer and that you can see their face clearly, including asking them to remove hoods and caps.

Proof of age cards need to carry a PASS hologram to show that they are part of an approved scheme and have been correctly issued. When you see a genuine PASS logo you can be more confident that it is valid proof of age, however there are good forgeries in circulation. Please see over page for checks.

#### • Always follow these checks

- 1. Check that the PASS hologram is genuine and flush with the body of the card.
- 2. Check that the photo matches the person using it and that it is printed on the card, not just stuck on top of it. Ask them to remove helmets, hoods and sun glasses if you are not sure.
- 3. Check that the date of birth is properly printed on the card and that you have calculated the date of birth correctly.
- 4. Check that the card has not been tampered with in any way.
- 5. Check the person. If you are unsure about any of the above you must, and have the right to, refuse the sale.

#### • Acceptable proof of age includes

- 10 year passport
- Photo driving licence
- Citizencard
- " "PASS " accredited proof of age card scheme

There are fake proof of age cards about so if you are unhappy with a card for any reason, refuse the sale. Items such as birth certificates and national insurance cards are not good enough. They carry no photo so can be passed between friends.

Legally you have the right to refuse to sell to anyone, whether over or under age, if you are unhappy with the sale in any way.

#### **REMEMBER - IF IN DOUBT REFUSE THE SALE**

#### e. FOLLOW THESE GUIDELINES

- Don't try to judge ages. Only accept approved proof of age cards with photos and date of birth.
- Follow either the 'Challenge 21 or Challenge 25 Rule' and ask for proof of age from anyone who does not look over 21 or over 25. Remember, if you guess wrong you could end up in court!
- Make sure notices (e.g. 'It is an offence to sell cigarettes to persons under 18') are on display.
- Know when dates of birth will be correct. Are they 18 yet? Just having today's date with the relevant year of birth will do!
- Fill in a 'refusals book' entry (at IV.XI) each time a refusal takes place. The DPS should check entries regularly to make sure all staff are using the register.
- Be careful should young people wearing school uniforms request to purchase age related products.





- Do not sell to an adult you suspect of buying for under age young people. It is an offence for an adult to buy alcohol on behalf of someone under 18. This is called proxy selling.
- Support colleagues when they refuse sales. It can be difficult to say 'no.'

#### PLEASE SEE SECTION III.IX, Page 3.17 FOR INFORMATION ON HOW TO RECOGNISE AND DEAL WITH FALSE I.D.

#### f. What the law says

#### Alcohol

The age at which product alcohol can be legally served and bought is 18.

Do not sell to over 18s who you think may be purchasing for under 18s.

Both the owner of the business and the seller may commit a criminal offence if alcohol is sold to an under 18.

If you are found guilty of selling alcohol to a person under 18 the premises licence to sell alcohol is at risk.

Under 18s cannot legally purchase alcohol.

Always ask for proof of age before you serve and check the details.

You can face prosecution and a criminal record or alternatively the police can issue on the spot fine of \$90 if under age sales are made.

#### **Cigarettes and tobacco products**

The age at which cigarettes can be legally bought is 18.

Under 18s who say they are buying for an adult must be refused.

It is illegal to split packets of cigarettes or to sell singly.

Do not sell to adults who you think may be purchasing on behalf of under 18s (proxy selling).

A notice must be displayed about sales to under 18s.

Always ask for proof of age before you sell.

#### Fireworks

The age which most fireworks can be legally bought is 18.

Do not sell to adults who think may be purchasing for under 18s (proxy selling).

If you hold a year round licence for the sale of fireworks, this could be at risk if sales are made to under 18s from your premises.

Notices must be displayed about sales to under 18s.

Always ask for proof of age before you sell.





#### Knives, blades etc.

The age at which these can be legally bought is 18.

It applies to knives, blades, unsealed razor blades, axes and other articles that are sharp and can cause injury.\*

Do not sell to adults who you think may be purchasing on behalf of under 18s (proxy selling).

Always ask for proof of age before you sell.

\*Not including folding knives with blades under 3 inches long

#### National lottery tickets and scratch cards

The age at which these can be legally bought is 16.

Your lottery terminal may be removed if you sell to under 16s.

Do not sell to adults you think may be buying on behalf of under 16s (proxy selling).

Under 16s cannot legally claim any prizes.

Always ask for proof of age before you sell.

#### Petrol

The age at which petrol can be legally bought is 16.

Petroleum licence conditions may state that people under 16 must not access petrol.

Do not sell to adults you think may be buying on behalf of under 16s (proxy selling).

If in doubt ask for proof of age before you authorise the pump.

#### Glue, Solvents and lighter fuels

The age which these can be legally bought is 18.

It is an offence to sell substances to people who you think may be likely to inhale them for the purpose of intoxication. Be wary of customers who make multiple purchases.

Do not sell to adults who may be buying on behalf of under 18s (proxy selling) if you suspect misuse.

Always ask for proof of age before you sell.

#### SOLVENT ABUSE CAN KILL INSTANTLY

#### **Spray paints**

The age at which spray paints can be legally bought is 16.

Do not sell to adults who you think may be purchasing on behalf of under 16s (proxy selling) if you suspect misuse.

Always ask for proof of age before you sell.





#### Videos/DVDs/Games

The age at which these can be legally supplied depends on their classification always check this.

It is illegal to supply an `R18' video/DVD except in a licensed sex shop.

Refuse the sale if you suspect an adult is attempting to obtain a product on behalf of a young person (proxy selling).

Challenge customers and ask for proof of age.

#### **III.VIII CHECKING PROOF OF AGE**

When you ask somebody to produce proof of age in order to complete a purchase you must ensure that only an approved form of identification is accepted and that you check it correctly: Only accept -

- a valid passport
- a european style photo driving licence
- a PASS accredited cards such as a Citizen card

# Always ask for the identification to be handed to you for authentication purposes

Check that

#### a. Passport

- not altered in any way
- the passport date it is valid
- the photograph it belongs to the customer
- date of birth the customer is old enough to complete the purchase

#### b. European style driving licence

- not altered in any way
- the licence date it is valid
- the photograph it belongs to the customer
- date of birth the customer is old enough to complete the purchase

#### c. PASS cards

- not altered in any way
- the card is completely flat with no raised edges around the photo or PASS logo - <u>reject the card if it is not flat</u>
- the PASS logo hologram 3D effect is working
- the card date it is valid
- the photograph it belongs to the customer
- date of birth the customer is old enough to complete the purchase

#### d. The customer

- matches the photograph on the card
- is not acting suspiciously
- has not altered the card offered in any way

If you are in any doubt about the validity of the identification offered or the age of the customer even with the identification

# you <u>MUST</u> refuse the sale and record the details in the refusals book (see example at Page 3.46)





Young people are understandably keen to experiment and test their limits of consumption. This coupled with the disinhibitory effects of alcohol, can lead to risky and anti-social behaviour. For all of these reasons, the protection of children from harm is the licensing objective that many licensing authorities view most seriously.

Since 2010 a mandatory licence condition has required all premises to have in place an age verification policy. The policy must require that customers who appear to the staff member serving to be under 25 years of age, are required to be asked to prove that they are 18 years of age or over (or appear under 21 years of age if adopting Challenge 21 age policy) by producing appropriate ID when requested to prove their age. This, coupled with increased sanctions for premises persistently selling to under-18s, has led to many premises taking age verification much more seriously.

It has also led to a growing market for false ID. False ID is a problem in a number of areas around the country and staff who serve alcohol are sometimes uncertain about how to deal with this issue.

The fake ID cards which can be ordered on the internet often do not replicate existing documents. Examples include the UK national identification card and a provisional motorcycle licence. It is an offence under section 1 of the Forgery and Counterfeiting Act 1981 to make a false instrument or ID with the intention to use it to induce a person to accept it as genuine, and by reason of accepting this ID as genuine, the customer then commits an offence as does the seller albeit unknowingly, by their failure to properly check its validity.

#### **TYPES OF FALSE ID**

There are five types of false document:

- Genuine document which is being used be someone else,
- Genuine document which has been altered,
- Genuine document which has been fraudulently obtained,
- Fake document which is a copy of a genuine document, and
- Fake documents which is a form of ID that does not exist.

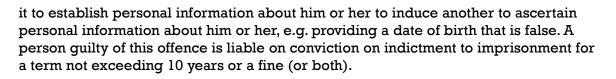
#### **IDENTITY DOCUMENTS ACT 2010**

This legislation contains a number of offences relating to the possession and use of false identity documents. For the purposes of legislation, the definition of `identity document' includes (but is not limited to) a passport (whether a UK passport or a passport issued by the authorities of another country) and a driving licence. A full list of what items fall within the definition of `identity documents' is found in the extracts of the Identity Documents Act 2010 in Annex A.

Two offences under the Identity Documents Act 2010 are relevant.

A person commits an offence if he or she has in their possession an identity document which is false, and which they know or believe to be false, with the intention of using






A person commits an offence to have, without reasonable excuse, in his or her possession a false identity document which relates to another person. A person guilty of an offence under this section on conviction on indictment to imprisonment for a term not exceeding two years or a fine (or both).

#### a. Proof of Age Standards Scheme (PASS) Approved Cards

The Proof of Age Standards Scheme (PASS) is the UK's national guarantee for proof of age card and has the backing of the Home Office, the Association of Chief Police Officers (ACPO), the Security Industry Authority (SIA) and the Trading Standards Institute (TSI). The scheme delivers a common standard through its easily recognised logo, which is backed by a robust audit and accreditation process to help protect retailers of age restricted goods, and their employees, against being taken in by the many forms of false ID in use.

Accepting a card with the PASS hologram which carries the bearer's image and acceptable date of birth is a means of demonstrating due diligence. Examples of all PASS accredited schemes can be found on the PASS website: www.pass-scheme.org.uk

#### Read how to check I.D. at Section III.vi (d) Page 3.12









#### RB Retail & Licensing Services Limited



#### b. Passports introduced in 2006



New UK passport designs are introduced through a phased roll-out. Older style passports were issued after the introduction of this design. These will continue to be valid until their stated expiry date.

#### **Key Information**

#### Validity

• Adults, normally 10 years up to a maximum of 10 years 9 months

• Children, normally 5 years up to a maximum of 5 years 9 months

#### Size

• Approximately 125 x 88 mm

#### Number of pages

Standard issue book is 32 pages

• Business book is 48 pages

Location of the data page Page 31

#### Laminate

 $\bullet$  Page 31 and 32, sewn in, clear laminate with UV visible printing and holograms on page 31

#### Photograph

Digitally printed

#### Numbering

• 9 digits, printed on page 1. These are entered on the biodata page in the same style as the personal details. The serial number is perforated through pages 1-30 (1-46 in business book)

#### Observations

• An electronic chip and antenna is visible on page 32 (48)

#### **Extra Checks**

• The holograms are on three patches attached to the underside of the laminate on page 31

 $\bullet$  The stitching thread is red, white and blue and fluoresces yellow and red in UV light

• The front and rear endpapers are printed in green, burgundy and blue intaglio (raised printing)

#### RB Retail & Licensing Services Limited



#### **PASSPORTS INTRODUCED IN 2010**



New UK passport designs are introduced through a phased roll-out. Older style passports were issued after the introduction of this design, and these passports will continue to be valid until their stated expiry date.

#### **Key Information**

#### Validity

- Adults, normally 10 years up to a maximum of 10 years 9 months
- Children, normally 5 years up to a maximum of 5 years 9 months **Size**
- Approximately 125 x 88 mm

#### Number of pages

- Standard issue book is 32 pages
- Business book is 48 pages

#### Location of the biodata page

Page 2

#### Laminate

• Page 2 contains a thin film patch that is clear in colour but has UV visible printing and holograms contained within it. Page 3 is not laminated

#### Photograph

• Digitally printed on pages 2 and 3

#### Numbering

• 9 digits, printed on page 1. These are entered on the biodata page (page 2) in the same style as the personal details

• The serial number is perforated from page 1 through to the rear of the cover of the passport

• The thin film patch contains a unique serial number which consists of 3 alpha characters and 4 numeric followed by a check symbol. This number is located beneath the holder's image should not be confused with the 9 digit passport number

#### Observations

- Passport visa pages feature a cross-page printed design
- A secondary image of the passport holder is located on page `3' of the passport
- Additional information about the passport holder is written on page `3' of the passport

• A check symbol is included within the laser perforated passport number. This symbol is not replicated within the printed serial number of the book on pages 1 and 2 and differs to the check symbol that is present for each thin film patch

• Observation data is bounded above and below by lines consisting of a unique character

• The passport stitching method utilises a process that is different to any previous UK passport

• The gold foil on the front cover is more lustrous than that of the previous UK passport • Where the passport holder does not require any additional data to be inserted into the passport, the passport observations page (page 3) will read "There are no official observations."

#### Laminate

• Page 2 contains a thin film patch that is clear in colour but has UV visible printing and holograms contained within it. Page 3 is not laminated.

Note

C.

• The biodata (personal details) page is at the front of the passport and located on page 2

- The passport chip is located in the cover of the passport
- The invisible printing of the laminate fluoresces strongly

• The laser perforated number consists of variable hole shapes (circle, square and triangle)

#### PASSPORTS FROM FOREIGN STATES

Space limitations do not allow images of the passports of foreign states to be reproduced in this guidance. Machine readable passports (MRP) were first introduced in the 1980s and most passports worldwide are now MRPs. To assist anyone presented with a foreign passport, set out below are features that can be detected by the naked eye or by using an ultraviolet light, that are required in all MRPs by International Civil Aviation Organisation standards:

• paper that does not reflect ultraviolet light or whose florescence is easily distinguishable from the blue used in commonly available fluorescent materials;

- watermarking on the biographical data and visa pages;
- an intricate, repetitive pattern as the background design on each page;

• a background design on the biographical data page that is different to the design(s) on other pages in the passport;

• ultra-violet fluorescent ink on the biographical data page;

• MRPs issued since 2010 should have a unique number on all pages except the inside covers; and

• many passports include optically variable features on the biographical data page. An optically variable feature (most commonly a hologram) changes appearance in colour or design as the page is tilted. However, the standards allow devices offering equivalent protection to be used instead.

# DRIVING LICENCE

#### Your personal details (1, 2 and 3)

Fields 1, 2 and 3 of your photocard licence record your surname, first names, date and place of birth.

#### Date of licence issue, photo expiry, issuing authority (4)

The date shown in 4a is the date the photocard was issued. 4b shows either the date the photo expires (driving entitlement is valid until 70th Birthday) or the date entitlement expires (medically restricted and over 70 licences). The authority that issued the licence is shown in 4c i.e. DVLA.

#### **Driver number (5)**

A	В	С	D	Е
MORGA	657054	SM	91J	**

A - First five characters of surname. If the surname is less than five characters the remaining spaces will be made up using the figure 9 (e.g. MAN99).

B - The first and last numbers are the year of birth. The second and third numbers are the month of birth. If you are a women, '5' is added to the second number and the total used as the second digit e.g. if you were born in October the second and third numbers would be 60. The fourth and fifth digits show the day of your birth. C - The first two initials of your forenames. If you have only one initial then the second will be a '9'.

D - Computer check digits.

E - Licence issue number.

#### Holder's Photograph (6)

The new photocard licence has a black and white photo. This is because the laser technology used to burn the image onto the card producing a black and white photo is more secure. A colour photo will still need to be provided with your application to be stored on your driver record.

#### Holder's signature (7)

this is digitally reproduced and burned into the photocard from the signature you produced on the application form.

#### Holder's address (8)

This shows the driver's permanent address in Great Britain.

#### **Entitlement categories (9)**

The letters in capitals show the categories of entitlement covered by the European Community Directive. National categories are shown in smaller letters.

#### Holographic feature (10)

This feature is similar to a hologram but is clearer because it has definite lines and brilliant colours. It contains a steering wheel that appears to turn as you tilt the card in different directions.

#### Changing images (lla and llb)

a. This security feature is an image that changes both shape and colour depending on how you tilt the licence. On full (pink) licences it's a blue road sign changing to a black triangle, on a provisional (green) it's a red road sign changing to a black triangle.

b. This security feature is personalised according to the data on the card. It contains the last five characters of the driver number changing to the month and year of the photo expiry which appear and disappear depending on how you tilt the licence.

#### **Unique identifier (12)**

Cards are to pre numbered by the card manufacturer. This number is laser engraved onto the card prior to delivery to DVLA and is unique on every card.

#### Not used (13 and 14)

#### Pictogrames (15)

These illustrations are representations of types of vehicles in those categories shown.



#### **Category validity periods (16)**

These are the dates when entitlement to drive each category begins and ends.

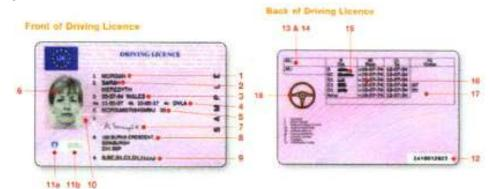
Information codes (17)

The code numbers printed in this area indicate what (if any) restrictions to which the entitlement is subject.

#### Steering wheel security feature (18)

This is a security feature in the shape of a steering wheel. The colour of the wheel changes from green to gold depending on how you tilt the licence.

#### **Security features**



#### 1 & 2. Changing Images

1. This is an image that changes both shape and colour depending on how you tilt the licence. On full (pink) licences it is a blue road sign changing to a black triangle, on a provisional (green) it is a red road sign changing to a black triangle.

2. This security feature is personalised according to the data on the card. It contains the last five characters of the driver number changing to the month and year of the photo expiry which appear and disappear depending on how you tilt the licence.

#### 3. Holographic Feature

This feature is similar to a hologram but is preferred as it can be seen much more clearly due to its definite lines and brilliant colours. It contains a steering wheel which appears to turn as you tilt the card in different directions.

#### 4. Tactile Engraving

This process involves burning the data into the card for a longer period than normal, and results in the text raising up above the surface of the card. The driving licence has 'Field 1 (Surname)' and 'Field 9 (Categories)' printed in raised characters as part of the laser engraving process.

#### 5. Complex Background Pattern

A design made up of an interlocking pattern of small irregular shapes, printed in two colours and requiring very close register printing in order to preserve the integrity of the image.

#### 6. Tactile Feature

Raised tactile steering wheel placed in the centre of the card. It can be felt when a finger is run across the card and can be seen when viewed at an angle. It also contains the words "Driving Licence" in microlettering

#### 7. Laser Engraved Photograph

Laser engraving technology is highly secure as the image is burnt into different layers of the card and it can not be changed without serious damage to the card. This results





in a highly secure black and white photograph. Note: DVLA will still require a full colour photograph be provided by customers to keep on our records.

#### 8. Security Background Design Overlapping With Photograph

This security feature has the rainbow print lines and the complex background pattern converging over the area where the photograph is engraved. This further protects the photo image by the integration of security elements.

#### 9. Optically Variable Ink (OVI)

Optically Changing Colours is a printing feature that changes in colour depending on the angle of inspection. When the card is tilted, the element printed with Colour Change Printing will show deviations in colour tone clearly visible to the naked eye i.e. gold to green.

#### **10. Unique Number**

Cards are to be pre numbered by the card manufacturer. This number is to be laser engraved onto the card prior to delivery to DVLA and is unique on every card.

#### **PROVISIONAL DRIVING LICENCE**



The security features of the provisional licence are identical to the full driving licence.

#### QUESTIONS THAT CAN BE ASKED TO CHECK THE IDENTITY

Staff should ask customers questions once ID is given to verify ownership and on this basis compiled the following list of questions that may be used:

• Ask the person for their date of birth - this can lead to them mixing their own with the one on the ID or not being able to recite the date on the ID on the spot.

• Ask the person for their star sign - a young person may have memorised the date of birth on the ID which they are using but are unlikely to know the corresponding star sign.

• Ask for another form of ID, such as a bank or student card. If someone steals or borrows another person's ID, they are unlikely to take other forms and their purse/wallet will have their own ID in it.

• Ask for the postcode on the ID; a person using borrowed ID may know the first line of the address but may have difficulty remembering the postcode under pressure.

• Ask for their age - someone with borrowed ID may accidentally give their own age or 18 as this is the legal drinking age.

#### How false ID should be stored and recorded

It is advisable that premises have an incident book to record those occasions on which there has been the use or attempted use of false ID at or on entry to the premises. If false ID is handed in, this should be recorded in the book along with the names of staff involved, the name on the ID and the name of the manager in overall charge of the premises. A description of the person using the ID and the time of the incident may also be useful to the police.





Once the false ID has been recorded, it should be stored, along with the police half of the bailment form (where in use), in the same way that a premises handles confiscated drugs. It should be locked away in a secure place until the police are ready to collect it or the manager takes it to the police station.

#### How and when to contact the police

The police should consider setting up a single point of contact in the licensing team whom licenced premises may contact to deal about false ID issues. Local arrangements should be made between the police and licensed premises to outline how and when the police should be informed of incidents involving false ID.

It is good practice that false ID should be held at premises for a period not greater than 72 hours after it was handed over. This means that ID handed over on Friday evening can be held until Monday morning before being given to the police.

#### What to do if a person complains after handing over their ID


If someone complains that their ID has been retained, the premises manager (if available) should take the person to one side and explain why this has happened. If this person is still unhappy call the police and ask for guidance.

#### Signs that can be placed at entrances

Signs placed at the entrances to premises can deter young people who intend to use false ID from entering the premises, and are a means of diffusing anger towards door staff. Such signs could set out the ID policy and inform individuals that anyone using false ID will be asked to hand it over and, if they fail to do so, the police may be called. An example of wording for these signs is below, or a common example is:



"These premises operate a Challenge 25 policy. You may be asked to show ID if you appear to be under 25. If the ID that you present is suspected to be false or belonging to someone else, you may be refused entry to these premises and you may be asked to hand over the ID so that it can be given to the police. If you fail to do so, the police may be called. Gaining entry to these premises using fake ID or ID that doesn't belong to you may be a criminal offence."



### III.X WHAT TO WATCH OUT FOR REGARDING THE IDENTIFICATION OF A PERSON POSSIBLY UNDER THE INFLUENCE OF ALCOHOL

#### 50 SIGNS OF VISIBLE INTOXICATION:

Serving alcohol to a visibly intoxicated person (VIP) is against the law. If you can tell on sight that a person has been drinking or using other drugs, the person is visibly intoxicated. Staff are not expected to know a customer's blood alcohol content as determined by a blood, breath, or urine test, but they are required to recognize visible intoxication.

Here are <u>some</u> of the common signs of visible intoxication. <u>These are not all of the</u> <u>possible signs</u>. If a person shows just one or two of these signs that does not necessarily mean the person is intoxicated. But if a person shows a <u>combination</u> of several signs, or has a sudden <u>change</u> of behavior, that could be a strong indication that the person is intoxicated. Remember that intoxication can result from the use of drugs other than alcohol. **IF IN DOUBT, DO NOT SERVE.** 

#### APPEARANCE

- 1. Blooshot, glassy, or watery eyes
- 2. Flushed face
- 3. Droopy eyelids
- 4. Blank stare or dazed look
- 5. Twitching or body tremors
- 6. Disheveled clothing

#### SPEECH

- 7. Thick, slurred speech
- 8. Loud, noisy speech
- 9. Speaking loudly, then quietly
- 10. Rambling train of thought
- 11. Unusually fast or slow talking
- 12. Slow respose to questions or comments
- 13. Repetitive statements
- 14. Bravado, boasting
- 15. Making irrational statements

#### ATTITUDE

- 16. Annoying other customers and employees
- 17. Argumentative
- 18. Aggressive or belligerent
- 19. Obnoxious or unpleasant
- 20. Inappropriate sexual advances
- 21. Overly friendly to other customers or employees
- 22. Boisterious

#### **BEHAVIOR**

- 23. Swaying, staggering, or stumbling
- 24. Unable to sit straight

#### **BEHAVIOR** (cont.)

- 25. Careless with money
- 26. Difficulty counting change
- 27. Restless
- 28. Depressed or sullen
- 29. Crying or moody
- 30. Extreme or sudden change in behavior
- 31. Overtly animated or entertaining
- 32. Crude, inappropriate speech or gestures
- 33. Drowsiness or falling asleep
- 34. Lack of focus and eye contact
- 35. Difficulty standing up
- 36. Unusual walk
- 37.\* Can't find mouth with glass
- 38.\* Falling down or falling off a chair
- 39.\*\* Difficulty lighting cigarettes
- 40.\*\* Lighting more than one cigarette
- 41. Clumsy
- 42. Difficulty remembering
- 43.\* Spilling drinks
- 44. Disoriented
- 45. Agitated, anxious
- 46. Grinding teeth
- 47. Vomiting

#### OTHER

- 48. Odor of alcohol, drugs or chemicals
- 49. Excessive perspiration
- 50. Repeated trips to toilet or outside area.

\* On Licence Premises

\*\*Observed in smoking areas only

## RB Retail & Licensing Services Limited



#### a. Other ways of determining if someone is intoxicated

Interaction with the person and their friends will help to determine whether someone is intoxicated and their level of intoxication, i.e. a friend laughs and says that `Bill is well \*\*\*\*\* (insert slang phrase for intoxication). Talk with the person and ask them questions such as:

How much alcohol have they consumed?

When did they last eat and how much?

Whether they consider themselves intoxicated?

What type of alcohol has been consumed? How much has the person been witnessed drinking? If it is difficult getting a reasonable response from the person, talk to the people the customer is with.

Be sensitive to a person's right of privacy.

# THESE SIGNS ARE NOT EXHAUSTIVE AND NOT ALWAYS NECESSARILY CONCLUSIVE PROOF OF INTOXICATION

### III.XI CONFLICT MANAGEMENT - some practical steps staff can take

#### **Experienced Staff**

An experienced and well trained member of staff will contribute to good standards of a premises and help create the right atmosphere, so customers are aware that bad behaviour will not be tolerated.

Cashiers should at all times enforce their legal responsibilities and consider the consequences of allowing alcohol into the hands of under age or intoxicated people.

In refusal of service or conflict situations, you will need a lot of patience. Try to learn from your more experienced colleagues and observe what they do and say in different situations. Practice also helps you to get it right. Reading this information is a good first step, but putting it into practice and learning from your successes and mistakes is what this section is really about!

### **Initial / Action Points**

**1.** Write down 3 key phrases you can use when refusing service to someone who is underage.

**2.** Write down 3 key phrases you can use when refusing service to someone who is drunk.

**3.** Speak to friends and colleagues about their experience of situations that they gotten out of hand and how they dealt with them. Would you deal with them differently now that you have read this guide?

**4.** Set up an incident book for your workplace or make sure you know where the current one is kept.

Keep calm. Don't get into an argument.

Explain briefly why you cannot sell. Try saying, for example:

- 'I'm sorry, if I serve you I might be breaking the law.'
- 'We have a policy of `no proof of age, no sale.'
- 'Our company policy is not to sell these products to young people.'

**Show customers notices, posters and stickers** that indicate you will not serve alcohol to under 18s or sell other age restricted products.

Offer an application form for an approved proof of age scheme. E.G. CITIZEN CARD

**Be positive in your refusal.** Have a firm tone of voice, be confident and use direct eye contact. The law is on your side and you are doing the right thing.

Call your supervisor or manager for support if necessary/available.

Remember the object is to get the customer who is being refused goods / services out of the shop if all else fails call the Police to help remove the customer and if appropriate ban the customer from using the premises in future.





#### **Reacting to Trouble**

Most conflict can be prevented or controlled in the early stages. However, if a situation has deteriorated to a heated stage before you arrive, it can be much more difficult. Remember your own and others' safety:

- Keep calm and try to slow things down
- Try to find out what the problem is, making sure you listen

A good way to keep in mind all the essential stages is to use the word REACT.

#### REACT

 ${\bf R}$  Request - ask the conflicting parties to calm down or leave

 ${\bf E}$  Explain - that their behaviour is unacceptable and list any rule or law that has been broken

**A** Appeal - say "please," turn it around and say things like, "You don't want me to get into trouble" or "if you keep this up, I won't be able to serve you" or I don't want to call the police but I will have to if you don't back down"

**C** Confirm - if the customer still refuses to abandon the confrontation, repeat any potential consequences and ask them if there is still anything you can do to get them to stop misbehaving

**T** Take Action - here you will have to ask them to leave again. If they refuse to do so, you will have to call the police. Physical force is the last resort and should never be used if you are on your own. Unless you are alone in the shop you may wish to lead the misbehaving customer towards the door, but be careful about using any level of physical force or coercion and be aware of your own safety. If all else fails call the police.

Once trouble is over, it is important to apologise to other customers for any disruption and reassure them that everything is back to normal. Recognise that you have been through a difficult situation and take a break, if possible, to regain your composure.

It is also good practice to record the incident accurately, while information is still fresh in your mind.

#### **Recording Incidents**

You should record all incidents for a variety of reasons:

• It can be used as a learning tool and can assist in communication between staff and management

- It provides an accurate record for police, company or insurance purposes
- It can help to prevent similar incidents from happening again

The record should include the following:

- Date
- Time
- What happened
- Who was involved
- How it was dealt with
- Whether police were called

• You may also wish to record the names of any witness and their contact information.

#### **Body Language**

Understanding body language can be very helpful in seeing trouble and dealing with it effectively. The table below shows the signs to look out for if someone is getting aggressive. You also need to think about your own body language. When dealing with the situation, you need to be assertive if you want people to do as you say.

# RB Retail & Licensing



BODY LANGUAGE			
	AGGRESSIVE (angry)	ASSERTIVE (in control)	PASSIVE (weak)
Body Position	Leaning forward	Upright / straight	Shrinking
Head	Chin jutting out	Firm, not rigid	Head down
Eyes	Strongly focused, staring, often piercing or glaring eye contact	Good, regular eye contact	Glancing away or downwards, little eye contact
Face	Set or firm	Expression fits the words	Smiling even when upset
Voice	Loud and emphatic	Well modulated to fit content	Hesitant or soft, trailing off at ends of words or sentences
Arms/Hands	Hands on hips, fist, sharp gestures, pointing, jabbing	Relaxed / moving easily, open palms	Aimless / still
Movement /Walking	Slow and pounding or fast, deliberate	Measured pace suited to the situation	Slow and hesitant or fast and jerky

#### How to get it right

It's not easy to get it right. You must try to be **assertive**, not aggressive or passive.

Don't give up. If you think carefully about your voice, your movements and being calm, everything else tends to follow.

#### Distance

You'll probably be aware that each person has a certain amount of "personal space". If a stranger stands to close, it is uncomfortable. In conflict situations, standing too close may be seen as a threat, so keep a comfortable distance from the person you're speaking to. Remember also that a person from a different country or culture may prefer a different amount of personal space (e.g. they may like to stand closer or further away than you do).

A barrier of some kind, such as a table, can help to keep this distance. The counter itself is a barrier. You may have found that you feel more comfortable speaking with people when you are behind the counter than when you are out on your own. This is because the physical barrier acts as a psychological barrier as well.



### III.XII DUTY TO REFUSE SERVICE

It is your duty to refuse to serve under 18s and also you must refuse to serve a person if they are or appear to be drunk.

#### How to refuse a sale

Sometimes refusing a sale will make the customer angry. Here are some tips to help you handle difficult refusals.

**Ask for proof of age.** This helps the situation as it is not a direct refusal. It says that you will make the sale if they can produce valid proof of age. Only accept proof of age with a photo, and only if you are happy it is correct.

Refuse politely. If necessary repeat your refusal clearly.

Keep calm. Don't get into an argument.

Explain briefly why you cannot sell. Try saying

- 'I'm sorry, if I serve you I might be breaking the law.'
- 'We have a policy of `no proof of age, no sale.'
- 'Our company policy is not to sell these products to young people.'

**Show customers notices, posters and stickers** that indicate you will not serve alcohol to under 18s or sell other age restricted products.

#### Offer an application form for an approved proof of age scheme.

**Be positive in your refusal.** Have a firm tone of voice, be confident and use direct eye contact. The law is on your side and you are doing the right thing.

#### Call your supervisor or manager for support if necessary.

**Record details** in your premises' refusal register.

Report incidents where you have felt threatened and/or intimidated.

Remember, you commit an offence if:

• You sell alcohol to a person who is under 18

• You allow alcohol to be sold to someone who is under 18 when you could have prevented that sale

- You sell alcohol to a person who is drunk
- You sell alcohol to a companion of a person who is drunk for the drunken person's consumption

• You allow alcohol to be sold to someone who is drunk when you could have prevented that sale

On the spot fixed penalty notices can be issued for serving alcohol to someone who is drunk or under age with prosecution also being a possibility.

If someone is drunk or disorderly they can be ejected from the premises and the police must assist if requested to do so - if you think a customer should be ejected please enure that you seek assistance from a colleague and follow your company procedures in order to deal with the incident properly and safely.

### Last Word

However hard you work at preventing violence there is a possibility that you will be confronted by a violent

avoid situations if at all possible. A conflict management course for you customer at some stage on your premises and your staff would help avoid confrontation because you would identify earlier the key signs and take steps to defuse this problem

Ensure that you and your staff know the company procedure for dealing *police if you are concerned for* with violent customers and follow it if faced with such a situation

do not hesitate to involve the your own or your staff or customers' safety

#### **III.XIII TEST PURCHASES**

Police and Weights & Measures officers may send under 18s in to your premises to attempt to buy alcohol to check compliance with the law. Under some circumstance the test purchaser may not tell the truth when asked if they are over 18 or if they have ID you **MUST** ask for approved proof of age and check it.

When an attempt is made to purchase alcohol you must either Challenge 21 or Challenge 25 (depending on the scheme used) and ask for acceptable proof of age identification from any customer who appears to be under 21 or 25 years old and is unknown to you as a person over 18 years old, if in doubt - ask for identification if you fail in this duty you may commit a criminal offence.

If you have any doubt about someone's age even, if they have produced proof of age, do not serve them with alcohol and note the refusal in the site refusal book.

### III.XIV REFUSALS BOOK

If you have to refuse a sale of alcohol (or any other age restricted products such as cigarettes, tobacco, lottery tickets etc.) you **MUST** enter the details of the refusal in the **REFUSALS BOOK.** This will help you maintain evidence that under-age sales are being refused and also act as a training tool for your staff.

You have the right to refuse to sell any alcohol product, provided that the reasons for refusal are not based on discrimination on the grounds of sex, race or disability and you have a duty not to sell age restricted products to anybody under age.

Always keep letters of third party test purchases such as tobacco checks by trading standards and lottery ticket sales by Camelot.

# III.XV REVIEWS

The review provisions in the Act, added to ensure an element of balance under the new regime, allow residents and businesses in the area and the regulatory authorities to voice concerns subsequent to the grant of a licence if they feel that there are relevant problems being generated at or by the premises.

Reviews are important because premises licences are not renewed (they are granted for the life of the business, subject to the annual fee paid to the local authority) so an objection can no longer be made as with the old system at renewal of the Justices' licence.

## III.xvi STREET DRINKING & SUPER STRENGTH BEER/LAGER /CIDER

#### Introduction

Street drinking and the availability of super strength beer, lager and cider (i.e. above 6.5% ABV - Alcohol by volume) are potential concerns that may be raised by the police and other responsible authorities when considering new licence applications and variations to existing licences. Indeed in some cases where this problem has become excessive the local authorities in partnership with the police sometimes request voluntary agreement from retailers to not stock super strength beer/lager and cider as this is the preferred drink of many street drinkers because it is generally inexpensive and gives the "buzz" street drinkers crave.

#### The Law

Recent legislation has given the police greater powers to address the alcohol related offence problems that they believe have fuelled a large proportion of crime and disorderly anti-social behaviour. These are specifically:

- S17 Crime and Disorder Act 1998
- S13 Criminal Justice and Police Act 2001
- S4 Licensing Act 2003
- S27 Violent Crime Reduction Act 2006
- Part 7 Police & Crime Act 2017

These acts impose duties on either or both the Police & Local Authorities or provide powers to reduce anti-social incidents that result in crime and disorder from the misuse of alcohol as well as other substances.

Various strategies are being considered and will continue to be reviewed on a local authority by local authority basis such as Early Morning Restriction Orders and Late Night Levies (to fund extra policing at night etc.) Additional legislation has also been introduced by central government to ensure a minimum level of price per unit of alcohol is enforced by the licensing section and monitored by local government to try to eradicate cheap alcohol being offered for sale in shops and pubs.

#### Super Strength Beer, Lager & Cider

Nothing has yet been formally announced regarding super strength beer, lager and cider products being banned or reduced in strength or the packaging in which they are offered for sale being cut in size but there is a growing consensus amongst health professionals and the police that government must do more.

#### **Street Drinkers**

Strong beers, lagers and cider have over the last decade or so have become the preferred alcohol product of choice by street drinkers who can generally be described as persons who have limited financial resources, are unemployed, have underlying health and/or mental issues and possibly homeless.



A street drinker has been defined by a community safety partnership as: "Someone who regularly drink alcohol, or is drunk in public places, and their behaviour significantly raises the risk of the following:

- Offending behaviour if littering or urinating in public, or begging.
- Harm to themselves
- Harm to others
- Anti-Social behaviour causing harassment, alarm or distress.
- Drawing other vulnerable people into the same type of lifestyle.
- Homelessness.

Street drinkers themselves describe health issues when asked, that mirror health problems experienced by dependent drinkers such as:

- Damage to heart, liver and stomach.
- High blood pressure.
- Double incontinence.
- Fits.
- Mental health problems.
- Depression.
- Black Outs
- Memory loss.

The ramifications of the above include:

- Anger
- Loss of self-esteem.
- Sickness in morning if no alcohol is available.
- Bleeding veins
- Stomach ulcers
- Aching bones
- Loss of balance
- Sleep deprivation

Fortunately the vast majority of adults who drink, do so responsibly whilst street drinking affects a very small minority of people. However the cost to the public is disproportionate as it is very expensive for the police, NHS, local authorities and others to initially respond to the issues caused and then fund the cost of helping the street drinkers themselves - and who in some cases do not want to accept help.

Other groups of street drinkers can be described as ethnic drinkers where drinking outside for example may be considered the social norm and therefore they drink outside as a matter of choice.

Some local authorities have adopted a legal instrument called a DPPO (Designated Public Places Order) although some may know this as a DACZ (Designated Alcohol Control Zone) both mean that should an individual drink in public and is observed causing a criminal nuisance offence by a police officer then the alcohol can be confiscated.

DPPO/DACZ are so effective that in some cases the street drinking problems are moved into areas where there is no DPPO/DACZ in force and therefore move the problem from one area to another.



Voluntary agreements to not stock cheap high strength alcohol will in some cases resolve the issue as long as it is adopted consistently by other similar retailers within the designated geographical area. Otherwise the street drinkers will just congregate near to businesses that stock their favourite product rather than loiter in the areas that do not.

### **III.XVII ALCOHOL DELIVERY SERVICES**

There are an increasing number of licensing applications by small independent operators for the provision of off-sales of alcohol ordered by customers direct to their home via the telephone or online.

Premises that wish to deliver alcohol direct to customers should seek professional assistance on how to run such an operation be it during normal shop hours or for up to 24 hours a day.

The applicant must comply, for example, with the following:

- the premises to be licensed should be where the product is stored prior to its dispatch and not a separate call centre where the money is taken.

- the applicant cannot license the delivery vehicle.

- there needs to be a robust procedure in place to ensure the alcohol is delivered to the person ordering the product including checking proof of age. The delivery person should also, as far as possible, check that the customer is not buying alcohol for the consumption by under 18s e.g. a party at the same premises where young people are in attendance.

- the application should ensure that the four licensing objectives are not compromised.

- the advertisement of the alcohol delivery services show potential customers a full list of the terms and conditions.

- payment should not be taken at the point of delivery.

It is recommended that the applicant seeks proper guidance before submitting such an application. R.B. Licensing Services would be pleased to assist.

### III.XVIII BAN ON THE SELLING OF ALCOHOL BELOW THE COST OF DUTY + VAT

The Government launched its Alcohol Strategy which was published on 17th July 2013 following the analysis of all the consultation responses received and concluded that a policy was needed to reshape the approach to alcohol and specifically reduce the number of people drinking to excess. The Alcohol Strategy is targeted at harmful and hazardous consumers and aimed to limit the impact on responsible consumers. The document set out its intention to ban below cost selling to tackle the worst examples of sales of cheap alcohol. This ban came into force on the 28th May, 2014.

The ban prevents businesses from selling alcohol at heavily discounted prices and aims to reduce excessive alcohol consumption and its associated impact on alcohol related crime and health harms.



The ban is a new licensing condition of the Mandatory Code of Practice. The Mandatory Code of Practice applies to all licensed premises, including those with club premises certificates, in England and Wales.

Responsibility for ensuring compliance within the mandatory condition part of your premises licence will always be the responsibility of the premises licence holder and/or designated premises supervisor irrespective whether the pricing was undertaken by a member of staff or not.

The level of duty plus VAT is calculated by taking the relevant excise duty figure for a particular product and the applying the current rate of VAT to this amount. Duty rates differ in accordance with the type of alcohol and often the strength of the product. There are three categories for calculating the permitted price of duty plus VAT.

The three categories are:

- 1. Beer
- 2. Spirits, spirit-based ready-to-drinks, wine and made-wine (exceeding 22% ABV)
- 3. Wine, made-wine and cider (not exceeding 22% ABV)

The following calculations are used to determine the permitted price for each product:

**Beer permitted price = Duty + VAT** Where Duty (pence) = volume (litres) x strength (% ABV) x duty rate

# Spirits, spirit-based ready-to-drinks, wine and made-wine (exceeding 22%) permitted price = Duty + VAT

Where Duty (pence) = volume (litres) x strength (% ABV) x duty rate

Wine, made-wine and cider (not exceeding 22% ABV) permitted price = Duty + VAT

Where Duty (pence) = volume (litres) x duty rate

(Note: duty rates for beer, wine, made-wine and cider are given in pounds per hectolitre. For clarity of calculation, and because of the small quantities involved, this has been translated into pence per litre, which is an identical figure. Duty rates for spirits and other products over 22% ABV are given in pounds per litre of pure alcohol. For clarity of calculation, and because of the small quantities involved, this has been translated into pence per centilitre (i.e. 10ml) of pure alcohol, which is also an identical figure.)

It should be noted that there are different duty rates within each of the categories of beer and wine and cider, and that the appropriate rate should be used.

Duty rates may change each year, typically following the Chancellor's Budget. Therefore, those who supply alcohol will need to ensure the new duty rates are applied to the three formulae in the preceding section when duty rates change.

Businesses and others who supply alcohol will need to ensure that their pricing systems are accurate enough to prevent any sale of alcohol below the cost of duty plus VAT. This includes ensuring that prices are accurate on shelves, barcodes, menus and price lists, where appropriate.



Care should be taken when undertaking any of the following activities:

- Multibuy promotions
- Multibuy promotions that include alcohol and non-alcohol products
- Multipack products that consist of bulk packs of alcohol
- A package that includes inclusive alcoholic drinks
- Complimentary alcoholic drinks
- Discount coupons which include alcoholic drinks
- Reward cards which can include alcoholic drinks
- Staff discount Companies can offer staff discount, as long as the price after all discounts are applied is above the permitted price of the alcohol
- Online internet sales. The ban will apply to all sales of alcohol that take place (i.e. the alcohol is despatched to the customer) within England and Wales.

If unsure regarding any of the above please contact either your wholesale supplier or contact RB Retail & Licensing Services Limited.



### **III.XIX RIGHT TO WORK IN THE UK**

#### New powers to tackle illegal working in licensed premises

Under the measures, brought in as part of the Immigration Act 2016, immigration checks will be part of the process for applying for a licence. As from 6th April 2017, a premises or personal licence will not be issued to anyone who does not have permission to be or work in the UK. Being granted a licence and continuing to hold it will also be reliant on complying with the UK's immigration laws.

Additionally, the Home Office will be consulted in the same way as the police before a license is granted. If a business has any immigration offences and civil penalties, these will be considered as part of the licence application, and as a ground for making a formal request to a licensing authority for a license to be reviewed.

Immigration officers will also receive the same powers as licensing enforcement officers and the police to enter a premises being used to sell alchol or late night refreshment, in order to investigate immigration offences. This will enable joint enforcement operations with licensing enforcement officers, and allow immigration officers to enter licensed premises without a warrant where there is intelligence of illegal working taking place.

If persons are found working in premises performing paid or unpaid work and do not have a right to work in the UK, then the premises (if licensed) can be reviewed by the local authority with a high probability that the premises licence will be revoked.

- All staff current and new must produce documentation from the list of documents reproduced on pages 3.39/3.40.
  - Copies (preferabley colour) of the original documents must be kept by the business as evidence of compliance and kept safely onsite. Should local licensing officers, police or representatives of any other responsible authority visit the shop and ask for proof of the right to work in the UK, you will be able to provide appropriate documentation. Failure to do so may result in a review of your premises licence and the instigation of criminal proceedings against you.

# PLEASE SEE THE RIGHT TO WORK CHECKLIST ON THE FOLLOWING TWO PAGES



# **Right to Work Checklist**

Name of person:		
Date of check:		
Type of check:	Initial check before employment Follow-up check on an employee	
	Step 1 Obtain	
• You must obtain original documents from either List A or List B of acceptable documents.		
	List A	
a citizen of the UK and Co	the holder, or a person named in the passport as the child of the holder, is a British citizen or olonies having the right of abode in the UK.	
2. A passport or national identity card showing the holder, or a person named in the passport as the child of the holder, is a national of a European Economic Area country or Switzerland.		
3 A Pagistration Carti	ficate or Depumpet Cortifuing Permanent Regidence issued by the Here Office to another all	

3. A Registration Certificate or Document Certifying Permanent Residence issued by the Home Office, to a national of a European Economic Area country or Switzerland.

**4.** A Permanent Residence Card issued by the Home Office, to the family member of a national of a European Economic Area country or Switzerland.

5. A current Biometric Immigration Document (Biometric Residence Permit) issued by the Home Office to the holder indicating that the person named is allowed to stay indefinitely in the UK, or has no time limit on their stay in the UK.

6. A current passport endorsed to show that the holder is exempt from immigration control, is allowed to stay indefinitely in the UK, has the right of abode in the UK, or has no time limit on their stay in the UK.

7. A current Immigration Status Document issued by the Home Office to the holder with an endorsement indicating that the named person is allowed to stay indefinitely in the UK or has no time limit on their stay in the UK, together with an official document giving the person's permanent National Insurance number and their name issued by a Government agency or a previous employer.

8. A full birth or adoption certificate issued in the UK which includes the name(s) of at least one of the holder's parents or adoptive parents, together with an official document giving the person's permanent National Insurance number and their name issued by a Government agency or a previous employer.

**9.** A birth or adoption certificate issued in the Channel Islands, the Isle of Man or Ireland, **together with** an official document giving the person's permanent National Insurance number and their name issued by a Government agency or a previous employer.

10. A certificate of registration or naturalisation as a British citizen, **together with** an official document giving the person's permanent National Insurance number and their name issued by a Government agency or a previous employer.

#### List B Group 1

1. A current passport endorsed to show that the holder is allowed to stay in the UK and is currently allowed to do the type of work in question.

2. A current Biometric Immigration Document (Biometric Residence Permit) issued by the Home Office to the holder which indicates that the named person can currently stay in the UK and is allowed to do the work in question.
3. A current Residence Card (including an Accession Residence Card or a Derivative Residence Card) issued by the Home Office to a non-European Economic Area national who is a family member of a national of a European Economic Area country or Switzerland or who has a derivative right of residence.

4. A current Immigration Status Document containing a photograph issued by the Home Office to the holder with a valid endorsement indicating that the named person may stay in the UK, and is allowed to do the type of work in question, together with an official document giving the person's permanent National Insurance number and their name issued by a Government agency or a previous employer.

#### List B Group 2

1. A Certificate of Application issued by the Home Office under regulation 17(3) or 18A (2) of the Immigration (European Economic Area) Regulations 2006, to a family member of a national of a European Economic Area country or Switzerland stating that the holder is permitted to take employment which is **less than 6 months** old **together with a Positive Verification Notice** from the Home Office Employer Checking Service.

2. An Application Registration Card issued by the Home Office stating that the holder is permitted to take the employment in question, **together with a Positive Verification Notice** from the Home Office Employer Checking Service.

3. A Positive Verification Notice issued by the Home Office Employer Checking Service to the employer or prospective employer, which indicates that the named person may stay in the UK and is permitted to do the work in question.

## **RB** Retail & Licensing Services Limited



•	You must <b>check</b> that the documents are genuine, that the person prospective employee or employee, the rightful holder and allowed that are offering.			
	Are photographs consistent across documents and with the rson's appearance?	Yes	No	N/A
	Are dates of birth consistent across documents and with the rson's appearance?	Yes	No	N/A [
	Are expiry dates for time-limited permission to be in the UK in the ure i.e. they have not passed (if applicable)?	Yes	No	N/A [
			processing (	-

4. Have you checked work restrictions to determine if the person is able to work for you and do the type of work you are offering? (for <b>students</b> who have limited permission to work during term-times, you <b>must</b> also obtain, copy and retain details of their academic term and vacation times covering the duration of their period of study in the UK for which they will be employed)	Yes	No	N/A
<b>5.</b> Are you satisfied the document is genuine, has not been tampered with and belongs to the holder?	Yes 🗌	No	N/A
<b>6.</b> Have you checked the reasons for any different names across documents (e.g. marriage certificate, divorce decree, deed poll)? (Supporting documents should also be photocopied and a copy retained.)	Yes	No	N/A

#### Step 3 Copy

You must make a clear copy of each document in a format which cannot later be altered, and retain the copy securely: electronically or in hardcopy. You must copy and retain: **1. Passports:** any page with the document expiry date, nationality, date of birth, signature, leave expiry date, biometric details and photograph, and any page containing information indicating the holder has an entitlement to enter or remain in the UK and undertake the work in question. 2. All other documents: the document in full, both sides of a Biometric Residence Permit. You must also record and retain the date on which the check was made.

#### Know the type of excuse you have

If you have correctly carried out the above 3 steps you will have an excuse against liability for a civil penalty if the above named person is found working for you illegally. However, you need to be aware of the type of excuse you have as this determines how long it lasts for, and if, and when you are required to do a follow-up check.

The documents that you have checked and copied are from:

**1. List A** Vou have a **continuous statutory excuse** for the **full duration** of the person's employment with you. You are **not** required to carry out any repeat right to work checks on this person.

2. List B: Group 1 \_\_\_\_ You have a time-limited statutory excuse which expires when the person's permission to be in the UK expires. You should carry out a follow-up check when the document evidencing their permission to work expires.

3. List B: Group 2 \_\_\_ You have a time-limited statutory excuse which expires 6 months from the date specified in your Positive Verification Notice. This means that you should carry out a follow-up check when this notice expires.

Date follow-up check required:



### III.XX STAFF TRAINING - Revision

The Licensing Act 2003 introduced a single integrated system throughout England and Wales to regulate the sale and supply of alcohol, the provision of entertainment to the public and the provision of late-night refreshment - the sale of hot food and hot drinks between the hours of 11pm and 5am.

Under the Act there is a statutory requirement that retail sales of alcohol can only be made from premises that have been granted a premises licence.

In addition all premises licensed for the sale of alcohol must have a designated premises supervisor (DPS) appointed for those premises who must be a personal licence holder.

Sales of alcohol can only be made or authorised by a personal licence holder.

#### UNDERSTANDING THE LICENSING LANGUAGE

**The licensing objectives** - these are the governing principles of licensing law in England and Wales. Everyone involved with any of the licensable activities including the sale of alcohol must be aware of and actively promote these objectives at work.

The four licensing objectives, all of which are of equal importance, are as follows:

- The prevention of crime and disorder
- Public safety
- The prevention of public nuisance
- The protection of children from harm

#### LICENSABLE ACTIVITIES

For a business to carry out any of the following activities, a premises licence is required. The licensable activities are defined as:

sale of alcohol by retail

supply of alcohol in club premises

provision of regulated entertainment

provision of late night refreshment 11pm - 5am



The penalties for carrying out a licensable activity without a licence or failure to comply with the conditions on a premises licence are severe:

### A MAXIMUM FINE OF £20,000 AND/OR 6 MONTHS IMPRISONMENT

Make yourself aware of the hours and any conditions on the premises licence

#### **Premises licence**

The licence required by a business to allow it to carry on any of the licensable activities listed above.

The premises licence will usually be held in the name of the owner of the business or the operator and can be a company or an individual person or persons.

#### **Personal licence**

The licence needed to be held by a person to allow that person to sell alcohol from premises that hold a premises licence (that allows the sale of alcohol) and to authorise others who do not hold personal licences to do so. There must be at least one personal licence holder at your site but there can be more than one.

#### **Designated premises supervisor**

Usually the person in day-to-day control of the premises named to the Licensing Authority as the person responsible for the sale of alcohol at the premises by the premises licence holder. A person must have a current personal licence to hold this position and there can only be one named DPS for each site.

#### Understanding your duties with regard to the sale of alcohol

The sale of alcohol is a licensable activity controlled by law and carrying penalties that reflect the important social responsibilities that apply to people who sell it.

These penalties only relate to those people who break the law, committing what is a criminal offence punishable by measures varying from a fixed penalty notice of \$90 to a \$20,000 fine and/or six months imprisonment and forfeiture of the premises licence.

When selling alcohol it is your responsibility to ensure that you carry out this action lawfully. Remember you can only sell alcohol when you have been authorised to do so and then only to customers who it is lawful for you to sell it to.

#### **Authorised** sales

Regardless of your age or training you are only legally allowed to sell alcohol when you have been authorised to do so by your DPS or another personal licence holder at the site. You will only receive this authorisation when you have demonstrated to the DPS that you understand your responsibilities and the law controlling these sales. You will have to be re-authorised on a regular basis and this would normally follow refresher training in the sale of alcohol.

#### <u>Do not sell alcohol unless you are sure that you have been</u> <u>authorised to do so.</u>

Do not accept authorisation if you are unclear on the law and/or your responsibilities involved in these sales.



SALE OF ALCOHOL

# It is a criminal offence for any person to sell or supply alcohol to a person under the age of 18.

# THERE ARE NO EXCEPTIONS TO THIS

It is an offence to sell alcohol to someone under 18.

It is an offence to deliver alcohol to someone under 18.

It is an offence for anyone under 18 to purchase or attempt to purchase alcohol.

It is an offence to obtain alcohol for someone under 18.

It is an offence to sell alcohol if you are under 18 unless you are authorised to do so and the individual sale is supervised by somebody over 18 who is also authorised by a Designated Premises Supervisor.

You must not sell alcohol to someone you believe to be buying for a person under 18 (proxy purchasing).

It is an offence to allow another person to sell alcohol to somebody under 18 where you could have prevented that sale.

Those who commit such offences could be fined up to  $\pounds 5000$ .

A fixed penalty notice of £90 may be applied to the person selling the alcohol.

The holder of the relevant premises licence may also have their licence reviewed which could result in the alcohol sales at the premises being suspended for up to three months or in serious cases removed permanently.

#### Our rules for the sale of alcohol

In order to avoid under age sales and committing an offence we have twelve basic rules which must be obeyed at all times. These basic rules for the sale of alcohol are simple and straight forward and once a member of staff has been properly trained there can be no excuse for not obeying them at all times, please refer to Page 3.45 for Rules.



# SUMMARY OF AGE RELATED PRODUCTS TYPICALLY SOLD IN RETAIL STORES

You must not sell liqueur confectionery (chocolates with alcohol inside) to a person under the age of 16.

Your site may have other age-restricted products that you must know about, including:

AGE RESTRICTED PRODUCT	AGE RESTRICTION
Alcohol products	18
Cigarettes and tobacco products including from vending machines .	18
Since 1st October 2015 it is illegal for retailers to sell electronic cigarettes or tobacco vapour	0
products to underage persons	18
Fireworks	18
Knives, blades and axes (not including folding knives with blades under 3 inches long) .	18
Glue, solvents and lighter fuels, Butane & refills	18
Liqueur Chocolates	16
Lottery tickets and scratch cards	16
Petrol/Diesel	16
Adult Magazines	18
Spray paints	16
Video/DVD/Games	As shown on certificate e.g. 12, 15, 18
Analgesics & medicines	Up to the discretion of the retailer

Please speak to your supervisor about the products you have on sale at your site and the age restrictions that relate to them.

Weights & measures inspectors may also send under 18 test purchasers to attempt to purchase cigarettes, tobacco or tobacco products from any premises to check compliance with the law.

# Remember, you commit an offence if you sell age-related products to somebody who is under age.

### **MY 12 BASIC RULES FOR SELLING ALCOHOL**

1. I can only be authorised to sell alcohol for the hours stated on our licence summary and once authorised will not do so outside of those hours.

2. Alcohol sales are only for consumption off the premises and I must be aware of customers actions at all times & not allow consumption on the premises.

3. I will not sell alcohol to anybody under the age of 18.

4. I will challenge anybody attempting to purchase alcohol who appears to be under the age of 21/25 (delete one) to prove that they are over 18 by producing acceptable proof of age.

5. I will only accept a Passport, a Photo Driving Licence or a PASS accredited card as proof of age such as the Citizen Card.

6. I will not sell alcohol to anybody who I believe is purchasing to supply somebody under the age of 18 (proxy selling).

7. I will not sell alcohol to anybody who I believe is, or appears to be drunk.

8. I will not sell alcohol to anybody who I believe is purchasing for somebody who is, or appears to be drunk.

9. If I am in any doubt at all on numbers 3, 6, 7 and 8 as written above I will refuse the sale.

10. I will record all incidents of refusals in the refusals book noting the date and time, plus a description of (and name of) the person (if known) together with a note of the product refused.

11. I will advise my supervisor of the refusal as soon as possible and certainly no later than the end of my shift.

12. I acknowledge that I am not authorised to sell alcohol unless I comply with all of the above at all times.





## Example of refusal log

RB Retail & Licensing Services Limited

# **REFUSAL LOG**

DATE: 12th July	2017 TIME: 17.02	PRODUCT: can of Boddingtons
Reason for refus	al:	
	looked under 18, n	o ID with him and got aggressive
Description of per both ears, blue jea		, goatee beard, short blond hair, earing in
Till Operator Aar	on Brown	Manager Geoffery James
Premise Supervis	or Geoffery James	Area manager n/a
DATE: 18th July	2017 TIME: 6.55	pm <b>PRODUCT</b> : Bulmers Cíder
Reason for refus		> shown as she would not give it to me
Description of pe black trousers, lo	r <b>son:</b> whíte, 5'7", long ts of tattoos and jewelle	black gothic style hair, black vest top and ery
Till Operator Mir	anda Hastíngs	Manager Geoffery James
Premise Supervis	or Geoffery James	Area manager w/a
DATE:	TIME:	PRODUCT:
Reason for refus	al:	
Description of pe	rson:	
Till Operator		Manager
Premise Supervis	sor	Area manager



# SECTION IV (4): Due diligence records

# IV.0 A: Alcohol procedure and law quiz

Name:	Date:
Site Address:	Site Name:
DPS Name:	Date test marked and number of questions answered incorrectly Date: Answered incorrectly:

<u>Please ring around the answer that you think MOST</u> <u>correct - there is only ONE correct answer</u>

# **INITIAL TRAINING 1**

Staff signature:

# IV.0 B: Alcohol procedure and law quiz

Site:

Site Address:

# **Master Answers**

## **INITIAL TRAINING 1**

Staff signature:



# IV.IA: Alcohol procedure and law quiz

Name:	Date:
Site Address:	Site Name:
DPS Name:	Date test marked and number of questions answered incorrectly Date: Answered incorrectly:

<u>Please ring around the answer that you think MOST</u> <u>correct - there is only ONE correct answer</u>

# **INITIAL TRAINING 2**

Staff signature:

# IV.I B: Alcohol procedure and law quiz

Site:	Site Address:

# <u>Master Answers</u>

**INITIAL TRAINING 2** 

Staff signature:

# IV.II A: Alcohol procedure and law quiz

Name:	Date:
Site Address:	Site Name:
DPS Name:	Date test marked and number of questions answered incorrectly Date:
	Answered incorrectly:

<u>Please ring around the answer that you think MOST</u> <u>correct - there is only ONE correct answer</u>

# **REFRESHER TRAINING 1**

Staff signature:

# IV.II B: Alcohol procedure and law quiz

Site:	Site Address:

# **Master Answers**

# **REFRESHER TRAINING 1**

Staff signature:

# IV.III A: Alcohol procedure and law quiz

Name:	Date:
Site Address:	Site Name:
DPS Name:	Date test marked and number of questions answered incorrectly
	Date: Answered incorrectly:

<u>Please ring around the answer that you think MOST</u> <u>correct - there is only ONE correct answer</u>

# **REFRESHER TRAINING 2**

Staff signature:

# IV.III B: Alcohol procedure and law quiz

Site Name:	Site Address:

# **Master Answers**

# **REFRESHER TRAINING 2**

Staff signature:

# IV.IV A: Alcohol procedure and law quiz

Name:	Date:	
Site Address:	Site Name:	
DPS Name:	Date test marked and number of questions answered incorrectly	
	Date: Answered incorrectly:	

<u>Please ring around the answer that you think MOST</u> <u>correct - there is only ONE correct answer</u>

# **REFRESHER TRAINING 3**

Staff signature:

# IV.IV B: Alcohol procedure and law quiz

Site Address:	Site Name:

# **Master Answers**

# **REFRESHER TRAINING 3**

Staff signature:

## RB Retail & Licensing Services Limited



### **IV.V TRAINING STATEMENT**

Premises name:

Premises address:

#### TRAINING STATEMENT

I am over 18 years of age and confirm that I have been trained in the sale of alcohol and alcohol products. I am fully conversant with my obligations in the sale of these products and the penalties that will apply if I serve a customer illegally. These range from a fixed penalty notice of £90 to a criminal conviction with a fine of up to £20,000 and/or 6 months imprisonment.

#### I warrant that:

**1.** Once authorised I can only sell alcohol during the hours specified on our Licence Summary as displayed on the premises.

**2.** Alcohol sales are only allowed for consumption off the premises and I will not allow consumption on the premises.

3. I will not sell alcohol to anybody under the age of 18.

4. I will challenge anybody attempting to purchase alcohol who appears to be under the age of 21/25 (delete one) to prove that they are over 18 by producing acceptable proof of age.

**5.** I will only accept a Passport, a Photo Driving Licence or a PASS accredited card as proof of age such as the Citizen card.

6. I will not sell alcohol to an adult who I believe is purchasing to supply somebody under the age of 18 (proxy selling).

7. I will not sell alcohol to an adult who is, or appears to be drunk.

**8.** I will not sell sell alcohol to anybody who I believe is purchasing for somebody who is, or appears to be drunk.

**9.** If I am in any doubt at all regarding numbers 3, 6, 7 and 8 as written above I will refuse to make the sale.

**10.** I will record all incidents of refusals in the refusals book noting the date and time, plus a description of and name of the person if known together with a note of the product refused.

**11.** I will advise my supervisor of the refusal as soon as possible and certainly no later than at the end of my shift.

**12.** I acknowledge that I am not authorised to sell alcohol unless I comply with all of the above at all times.

Staff Name (print):Signature:DPS Name (print):Signature:Date:Signature:

<u>Two copies to be signed - one for the staff member and one to be filed in the</u> <u>premises manual in each staff members training file in Section 7</u>



### **IV.VI AUTHORISATION TO SELL ALCOHOL**

## Licensing Act 2003

Site Name & Number:

Site Address:

### Authorisation for Staff to sell Alcohol

As the Designated Premises Supervisor (DPS) I confirm that the following staff have been fully trained in the sale of alcohol and alcohol products and that in my opinion they have demonstrated their understanding of the legal requirements relating to these sales.

(Initial training level is indicated by the initials IT and refresher training by the initial R).

I therefore authorise by delegated authority the following staff to sell alcohol from these premises known as:

Staff Name (print)	Staff Signature	DPS Signature	Training level	Date

#### PLEASE NOTE THAT REFRESHER TRAINING IS TO BE CARRIED OUT AT LEAST EVERY 12 MONTHS FOR EACH STAFF MEMBER

4.12

RB Retail & Licensing



## **IV.VII DPS CHECKLIST SUMMARY**

ANNUAL DPS REFRESHER TRAINING PLANNER				
Year:	Staff member planned to receive refresher training	DPS Initials		
JANUARY				
FEBRUARY				
MARCH				
APRIL				
MAY				
JUNE				
JULY				
AUGUST				
SEPTEMBER				
OCTOBER				
NOVEMBER				
DECEMBER				



### IV.VIII

#### Licensing Act 2003 DPS Premises Licence Monthly Checklist

Site	Name:
Site	No:Total No of Staff:

Licensable Activities authorised by the premises licence:

Sale of Alcohol by Retail

Late Night Refreshment

Regulated Entertainment

Are there any specific conditions listed on the premises licence $st$	yes/no
Are all staff aware of these conditions and are they being adhered to	yes/no
Do the site's <b>opening</b> hours match the hours listed on the licence	yes/no
Do the site's <b>alcohol</b> trading hours match those listed on the licence	yes/no
Does the DPS named on the licence still work at the site	yes/no
Does the site sell hot food/hot drinks between 11pm & 5am $st$	yes/no
Is Late Night Refreshment approved on the licence for these hours	yes/no
Does the site have any Regulated Entertainment * (background music and live radio do not count as regulated entertainment)	yes/no
Is Part B summary of the premises licence prominently on display (ie. behind the counter)	yes/no
Is the letter showing the nominated keeper of the licence on display (ie. behind the counter)	yes/no
Is Part A the main part of the premises licence available for inspection	yes/no
Where is it kept?	



continued from page one

Is all Challenge 21 material clearly on display	yes/no
Please list all Personal Licence Holders working at the site including yours and note the licence numbers and expiry date	elf
	•••••
	••••••
	······
Have all cashiers been issued with "your guide to selling alcohol"	yes/no
Have all cashiers taken the "alcohol sales questionnaire"	yes/no
Have all cashiers signed a "training statement"	yes/no
Have all cashiers signed the "authorisation for staff to sell alcohol"	yes/no
Have you signed the "authorisation for staff to sell alcohol"	yes/no
Does each cashier have complete records maintained for the above	yes/no
When was refresher training last carried out	
How many staff have had refresher training	
When was the refusals book last used and by whom	
Is it being countersigned by you AND the area manager	yes/no

continued on third page

© RB Retail & Licencing Service Limited



continued from page two

Are you named on the premises licence as the DPS	yes/no
Are your name/address details current & correctly listed on this licence	yes/no
Do all staff use Challenge 21 / Challenge 25 at all times (delete one)	yes/no
Do you have your personal licence with you during working hours	yes/no
Do all other personal licence holders have their licences with them too	yes/no
Are their name/address details current & correctly listed on their licence	yes/no

Signed:	.Date:
Print Name:	

## IF YOU HAVE ANSWERED NO TO ANY QUESTION APART FROM ONES MARKED BY \* THEN YOU MUST CONTACT YOUR LINE MANAGER IMMEDIATELY





C

**IV.IX** Alcohol staff training pamphlet and log sheet

### Licensing Act 2003

As the Designated Premises Supervisor (DPS) I confirm that the following staff have been issued with their own copy of the Alcohol Training Pamphlet.

Staff Name (print)	Staff Signature	DPS Signature	Date Issued
	*		
n ga dhair e e e an ann an an tha tha an tha dhannan ann ann ann ann ann ann an tharachadh dhairt a' chua			
********			• · · · · · · · · · · · · · · · · · · ·
			*****
			······································
			****
			·····

Site Name:		
Site Address:		
RB Retail &	4.17	Revised MARCH 2021



#### RB Retail & Licensing Services Limited

#### **IV.X** Nominated keeper of the premises licence

Date

Premises Address:

#### **Re: Nominated Keeper of the Premises Licence**

With reference to the premises licence for this site, I/We, Any Company Ltd, nominate the Designated Premises Supervisor/Manager for these premises to be the keeper of the licence.

Signed:

Print Name:

Position:

Company Name:

# **REFUSALS BOOK**

- for -




RB Retail & Licensing Services Limited



# IV.XII: Staff training pamphlet

1.1

© RB Retail & Licencing Service Limited





Consent of individua	I to being specified as premises supervisor
I	
[full name of prospective prem	nises supervisor]
of	
[home address of prospective premis	es supervisor]
hereby confirm that I give my supervisor in relation to the app	y consent to be specified as the designated premises plication for
[type of application]	
by	
[name of applicant]	
relating to a premises licence	
	[number of existing licence, if any]
for	

[name and address of premises to which the application relates]

-----

and any premises licence to be granted or varied in respect of this application made by

[name of applicant]

concerning the supply of alcohol at

[name and address of premises to which application relates]

I also confirm that I am entitled to work in the United Kingdom and am applying for, intend to apply for or currently hold a personal licence, details of which I set out below.

Personal licence number

[insert personal licence number, if any]

Personal licence issuing authority

[insert name and address and telephone number of personal licence issuing authority, if any]

Signed

\_\_\_\_\_

\_\_\_\_\_

-----

Name (please print)

Date



## SECTION V (5) : Product Knowledge



#### **V.I PRODUCT KNOWLEDGE**

Please copy this section leaving a copy at the point of sale to support your staff when needed.

#### • How wine is made

#### HARVEST

Winemaking begins with the grape harvest, the time for picking is determined by scientific testing of the juice's sugar and acid content, but the decision to pick is still subject to chance.

#### CRUSHING

After picking, the grapes are transported to the winery and they are crushed and de-stemmed to produce `must,' which is treated with sulphur dioxide to kill any harmful microbes.

#### PRESSING

The separation of the juice from the skins, stems and pips is known as the pressing. For red wine, the juice is separated at a later stage, with rose wine the juice is run off after a short time, but white wines are pressed immediately after crushing before the juice picks up the tannins and pigments from the skins and stems.

#### **FERMENTATION**

The juice or `must' is transferred to a fermentation tank, where pure wine yeasts are added. During the process of fermentation the yeast acts upon the sugars in the grape juice, converting them into alcohol and carbon dioxide. Under normal conditions, the yeast will go on working until all the sugar is converted to alcohol, therefore, the wine would be dry. However, it is possible to stop fermentation by adding sulphur to kill the yeasts or by filtering the yeasts out.

#### RACKING

After fermentation the wine is transferred to a new tank and the process of racking or clarification begins. The wine is allowed to stand quietly so all the suspended material falls to the bottom: the residue is known as the `lees.' The clear wine is then pumped off and undergoes a final clarification prior to blending and/or bottling. Most wines will go into wooden casks for ageing during which time they are racked periodically.

#### BOTTLING

This final process is carried out under scrupulously clean conditions. The right moment must be chosen to bottle the wine; white wines and light reds are usually bottled a few months after they are made, but the finer wines spend up to five years in cask. Some types of wine need bottle aging as well, to reach their full potential.

#### • Wine labels

#### HOW TO READ A WINE LABEL

1. **CONTENTS:** All alcoholic drinks must show the contents either in litres or centilitre. In 1989 EEC regulations decreed that the standard wine bottle size would be 75cl. An 'e' stated after the contents indicates that all necessary quality checks have been completed by the bottler.

2. **COUNTRY OF ORIGIN:** This must appear on the label regardless of where the wine comes from. Only wines from the EEC may be blends of more than one country. Such a blend must have on the label, in english, `a blend of wines from different countries of the EEC.'



3. NAME & ADDRESS OF BOTTLER: By law, in case of complaint, the name and address at which the bottler can be contacted must appear on the label. If the wine is bottled outside the EEC, the name of the importer should be shown.

4. **ALCOHOL CONTENT:** Alcohol content is measured in per cent by volume. The possible range is from 6.5% to 20% or more.

5. **TABLE WINE:** Refers to light wine produced in EEC. It must be labelled as such, but if produced outside the EEC, it need only be labelled `wine.' If the wine meets certain yield and quality factors, it can be described as Vin de Pays, etc.

6. **QUALITY WINES:** Stringent labelling requirements, and must show the region of production as well as country. No blending is allowed. The words `Quality Wine' or equivalent must be shown:

FRENCH:	VDQS.AC.AOC
ITALIAN:	DOC.DOCG
GERMAN:	Qba.QmP
SPANISH:	Ditto

#### • Food and wine

**FISH AND SEAFOOD:** Can be served with a whole range of whites, from dry Burgundies to light Loire wines. Fresh water fish like trout go well with Chablis or German Mosells. Salmon goes well with dry whites or reds such as Chinon or Beaujolais.

*GAME:* Hearty robust Burgundy wines, or those from the Rhone or Italy. If the game is served cold, Bordeaux is best.

**ROASTS & CASSEROLES:** Roast beef is perfect with red Burgundies and Bordeaux. Other roasts go well with Rhones, Californian reds, Italian reds and the classic Spanish red, Rioja.

**SMOKED FOOD:** Smoked fish is best with dry white Bordeaux and fino sherries or Alsace grape varieties. German wines are also popular.

**CHEESE:** Strong acidic English cheese are complimented by good ports and red wines such as Chateauneuf or Barolo. Choose sweet or strong regional wines to accompany continental cheeses.

**DESERT WINES:** Dessert wines are very sweet, and are traditionally served chilled with the dessert course or fruit. One never needs to drink much of these wines, and one bottle will serve up to eight people.

Sweet dessert wines reach their peak among small districts of Sauternes and Barsac in France. These golden wines produced from Semillon and Sauvignon grapes are large and fragrant and age well in the bottle.



#### • Wine sweetness guide

#### WHITE WINE:

The following gives and indication of the sweetness of some popular wines, those marked 1 being the driest and 9 the sweetest, with the numbers spanning the remaining dry to sweet spectrum.

- Muscadet
   Chablis
   White Bordeaux
   Pouilly Fume
   Bergerac Blanc
- 2. White Burgundy Chenin Blanc Chardennay Pinot Grijio Soave Rioja Fino Sherry
- 3. Anjou Rose Dry Amontillado Sherry Dry White Vermouth
- 4. Moselle Kabinett Rhine Kabinett EEC Wines Yugoslav Laski Portuguese Rose/Vinho Verde

- 5. Vouvray Demi Sec Liebfraumilch Medium British Sherry
- 6. Demi Sec Sparkling Wine Demi Sec Champagne Medium Spanish Wine
- 7. Asti Spumante Rosso/Bianco/Rose Vermouth Pale Cream Sherry
- 8. Sauternes Barsac Rich Cream Sherry
- 9. Marsala

#### **RED WINE:**

The Guide starts with wines which are comparable to Beaujolais - light and easy to drink, at the other end of the scale at `E', the wines are more concentrated with more depth and fullness.

- a. Bardolino c. Bordeaux Rouge/Claret Lambrusco Rosso Cotes du Rhone Beaujolais Chinon Rioja b. Cotes de Rousillon Bergerac Red
  - d. Chateauneuf du Pape Chianti
    - e. Cyprus Red Barolo South African Shiraz

Pinot Noir Red Burgundy

Valpolicella Spanish Red Wine



#### White Grape Varieties

#### CHARDONNAY:

The principle white grape of Burgundy and also Champagne, California and Australia. Wines rage from pale green to a golden straw in colour.

**CHENIN BLANC:** Produces pale greenish tinged wines.

#### GEWURZTRAMINER:

The spicy speciality of Alsace. Dark, gold and pungent. Also grown in Germany, Australia & California.

#### MUSCAT/MOSCATO:

Aromatic smell, used in Italian sparkling wines and sweet fortified wines.

#### **RIESLING:**

Produces nearly all German fine wines. Pale green/gold, sharp and aromatic.

#### SAUVIGNON:

Produces soft dry and fruity wines, sometimes smoky.

#### TREBBIANO/UGNI BLANC:

A versatile grape used in French and Italian blends to give bite and acidity. Also used for distillation in Cognac.

#### PALAMINO:

Classic Spanish variety, used for making Sherry. Also grown in California, Australia, Cyprus and South Africa.

#### **Red Grape Varieties**

#### **CABERNET SAUVIGNON:**

From Bordeaux region of France, produces dark, dry wines which require considerable ageing.

#### GAMAY:

Only makes first class wines, grown in Beaujolais. Light, fruity and acidic, the wines are designed to drink young.

#### **NEBBIOLO:**

Also known as `Spanna,' it is grown in North West Italy. Produces deep brownish-red wines, high in alcohol and tannin.

#### **PINOT NOIR:**

From the Cote d'Or in Burgundy, produces delicate silky wines. In champagne it is pressed before fermentation to make white wines.

#### SYRAH

The best red grape of the Rhone. The wines tend to be intense and high in alcohol, deep in colour and smoky and spicy when aged. The Australian (Hermitage) makes some excellent wines.



#### V.II ALCOHOL STRENGTHS

#### HOW MUCH?

Because of the different strengths and varying sizes of serving measures, the actual amount of alcohol you drink is measured in units.

1 unit = 8 grams or 1cl of pure alcohol

This is equivalent to:

l pub measure of spirits (40% alcohol)

Small glass of fortified wine, Sherry etc. (17-20% alcohol)

A glass of table wine (10-12% alcohol)

A half pint of beer (4% alcohol)

The following table shows normal or main range of alcoholic strengths for a variety of types of drink. The strengths must by law be shown on the label by the term `% volume' which states the percentage of the total liquid made up of pure alcohol.

PRODUCT	% Volume
Alcohol free wine	Less than 0.05%
De-alcoholised wine	Less than 0.5%
Reduced alcohol products	1.2 - 5.5%
Light wine	8.5 - 13%
Sherry, Port	15 - 22%
Spirits	37 - 40%
Liqueurs	18 - 40%

## SECTION VI (6): Other licensable activities

14.

© RB Retail & Licencing Service Limited

#### RB Retail & Licensing Services Limited



#### VI.I LATE-NIGHT REFRESHMENTS

Since 24th November 2005 you are committing a criminal offence if you sell hot food or hot drink (i.e. above ambient temperature) in your premises after 23.00 hours until 05.00 on any day without the grant of this provision on a current premises licence.

The only authority to sell hot food and hot beverages during the hours of 23.00 hours to 05.00 hours comes from your premises licence and it is only valid if you have applied for this provision under the Act.

If you are in any doubt at all about this activity contact Richard Baker Licencing Consultant for advice.

If the hot food or hot beverages are supplied to the customer via a customer payment vending machine, and providing the customer inserts the payment and removes the product themselves and is not served by premises staff, a licence is not needed.

The only other exception to this are residents in hotels and guest houses, under all other retailing circumstances this provision is required on a premises licence, even if you do not sell alcohol. This includes heating products in a microwave, either by staff or customers and coffee dispensers and jug coffee sales or pot noodle machines!

If you have late-night refreshment as a licensable activity the operating details can be found on your premises licence and summary in section 1.

The area of display or supply and point of production and sale will also be shown on your premises plan.

If you wish to engage in this activity and do not have the provision as a licensable activity on your licence contact RB Retail & Licensing Services Limited for details of how we can assist you to secure this this on your behalf.



#### VI.II AN OUTLINE OF REGULATED ENTERTAINMENT

Since 24th November 2005 you are committing a criminal offence if you provide regulated entertainment on your premises at any time of the day or night without the grant of this provision on a current premises licence.

This applies whether you sell alcohol or not and whether or not you provide food and beverages in any form at any time.

#### Regulated entertainment is defined in the Act by paragraph 2(0) of schedule 1:

performance of a play

exhibition of a film

indoor sporting event

boxing or wrestling entertainment

\*performance of live music

playing of recorded music

performance of dance

entertainment of a similar description to the performance of live music, the playing of recorded music or the performance of dance where the entertainment takes place in the presence of an audience and includes all forms of live music, dance, theatre and shows as well as presentations and showing of films, pre-recorded TV, dvds, videos etc.

All theatres, cinemas, concert halls and night clubs are now required to have this provision on their current premises licence and restaurants, member clubs and pubs are also required to have it where such a licensable activity occurs.

\*As of 26th March 2015 - Premises do not need a premises licence to stage a performance of live music or the playing of recorded music if:

- It takes place between 8am 11pm and;
- It takes place at an alcohol on-licenced premises and;
- And the audience is no more than 500 people
- In some circumstances a licence may be required Check with RB Retail & Licensing Services Limited.



There are qualifying exemptions which include:

- film exhibitions
- education/information/advertisements
- museums and art galleries

#### incidental or background music

- shops
- garages
- pubs
- lifts
- restaurants
- shopping malls
- etc.

tv and radio broadcasts

- must be live not recorded e.g.
  - live football
  - live sport commentary

religious services or places of religious worship

garden fetes - unless for private gain

Morris dancing

Amusement machines are not classed as regulated entertainment and are not classed as regulated entertainment and are not therefore licensed under the premises licence but they must be licensed under other legislation.

The details of the grant of the provision of entertainment for your premises is to be found on your premises licence in section 1 of this manual, with further details on your plan.

Should you have any queries on this licensable activity, or if you are unclear as to whether it applies to you or not, or if you wish engage in this activity and do not have the provision as a licensable activity on your licence contact RB Retail & Licensing Services Limited for details of how we can assist you to secure this on your behalf.

## SECTION VII (7): Staff training records



## Staff Training Records

Site Address:

.....



## Training Records

Staff Name:		
	Date:	Training Given:
1.		
2.		
3.		
4.		
5.		
6.		



## SECTION VIII (8): Licence Documents

© RB Retail & Licencing Service Limited

#### Premises History

#### Appendix 3

There is no licence or appeal history for the premises.

## CONDITIONS CONSISTENT WITH THE OPERATING SCHEDULE AND CONDITIONS PROPOSED BY A PARTY TO THE HEARING

When determining an application for a new premises licence under the provisions of the Licensing Act 2003, the licensing authority must, unless it decides to reject the application, grant the licence subject to the conditions which are indicated as mandatory in this schedule.

At a hearing the licensing authority may, in addition, and having regard to any representations received, grant the licence subject to such conditions which are consistent with the operating schedule submitted by the applicant as part of their application, or alter or omit these conditions, or add any new condition to such extent as the licensing authority considers necessary for the promotion of the licensing objectives.

This schedule lists those conditions which are consistent with the operating schedule, or proposed as necessary for the promotion of the licensing objectives by a responsible authority or an interested party as indicated. These conditions have not been submitted by the licensing service but reflect the positions of the applicant, responsible authority or interested party and have not necessarily been agreed

#### **Mandatory Conditions**

- 1. No supply of alcohol may be made at a time when there is no designated premises supervisor in respect of this licence.
- 2. No supply of alcohol may be made at a time when the designated premises supervisor does not hold a personal licence or the personal licence is suspended.
- 3. Every supply of alcohol under this licence must be made or authorised by a person who holds a personal licence.
- 4. (1) The premises licence holder or club premises certificate holder must ensure that an age verification policy is adopted in respect of the premises in relation to the sale or supply of alcohol.
  - (2) The designated premises supervisor in relation to the premises licence must ensure that the supply of alcohol at the premises is carried on in accordance with the age verification policy.
  - (3) The policy must require individuals who appear to the responsible person to be under 18 years of age (or such older age as may be specified in the policy) to produce on request, before being served alcohol, identification bearing their photograph, date of birth and either—
    - (a) a holographic mark, or
    - (b) an ultraviolet feature.
- 5(i) A relevant person shall ensure that no alcohol is sold or supplied for consumption on or off the premises for a price which is less than the permitted price.
- 5(ii) For the purposes of the condition set out in paragraph 5(i) above -
  - (a) "duty" is to be construed in accordance with the Alcoholic Liquor Duties Act

1979;

(b) "permitted price" is the price found by applying the formula -

P = D + (DxV)

Where -

- (i) P is the permitted price,
- (ii) D is the amount of duty chargeable in relation to the alcohol as if the duty were charged on the date of the sale or supply of the alcohol, and
- V is the rate of value added tax chargeable in relation to the alcohol as if the value added tax were charged on the date of the sale or supply of the alcohol;
- (c) "relevant person" means, in relation to premises in respect of which there is in force a premises licence -
  - (i) the holder of the premises licence,
  - (ii) the designated premises supervisor (if any) in respect of such a licence, or
  - (iii) the personal licence holder who makes or authorises a supply of alcohol under such a licence;
- (d) "relevant person" means, in relation to premises in respect of which there is in force a club premises certificate, any member or officer of the club present on the premises in a capacity which enables the member or officer to prevent the supply in question; and
- (e) "value added tax" means value added tax charged in accordance with the Value Added Tax Act 1994.
- 5(iii). Where the permitted price given by Paragraph 5(ii)(b) above would (apart from this paragraph) not be a whole number of pennies, the price given by that sub-paragraph shall be taken to be the price actually given by that sub-paragraph rounded up to the nearest penny.
- 5(iv). (1) Sub-paragraph 5(iv)(2) below applies where the permitted price given by Paragraph 5(ii)(b) above on a day ("the first day") would be different from the permitted price on the next day ("the second day") as a result of a change to the rate of duty or value added tax.
  - (2) The permitted price which would apply on the first day applies to sales or supplies of alcohol which take place before the expiry of the period of 14 days beginning on the second day.

#### Conditions consistent with the operating schedule

6. The premises shall install and maintain a comprehensive CCTV system as per the minimum requirements of the Westminster Police Licensing Team. All entry and exit points will be covered enabling frontal identification of every person entering in any light condition. The CCTV system shall continually record whilst the premises is open for licensable activities and during all times when customers remain on the premises. All recordings shall be stored for a minimum period of 31 days with date and timestamping. Viewing of recordings shall be made available immediately upon the request of Police or authorised officer throughout the entire 31 day period.

- 7. A staff member from the premises who is conversant with the operation of the CCTV system shall be on the premises at all times when the premises is open. This staff member must be able to provide a Police or authorised council officer copies of recent CCTV images or data with the absolute minimum of delay when requested.
- 8. No deliveries to the premises shall take place between (23.00) and (08.00) on the following day with the exception of newspapers and magazines.
- 9. During the hours of operation of the premises, the licence holder shall ensure sufficient measures are in place to remove and prevent litter or waste arising or accumulating from customers in the area immediately outside the premises, and that this area shall be swept and or washed, and litter and sweepings collected and stored in accordance with the approved refuse storage arrangements by close of business.
- 10. All sales of alcohol for consumption off the premises shall be in sealed containers only and shall not be consumed on the premises.
- 11. No super-strength beer, lagers, ciders or spirit mixtures of 5.5% ABV (alcohol by volume) or above shall be sold at the premises, except for premium beers and ciders supplied in glass bottles.
- 12. No miniature bottles of spirits of 10 cl or below shall be sold from the premises.
- 13. No more than (15)% of the sales area shall be used at any one time for the sale, exposure for sale, or display of alcohol.
- 14. There shall be no self-service of spirits on the premises, save for spirit mixtures less than 5.5% ABV.
- 15. Prominent signage indicating the permitted hours for the sale of alcohol shall be displayed so as to be visible before entering the premises, where alcohol is on public display, and at the point of sale.
- 16. A record shall be kept detailing all refused sales of alcohol. The record should include the date and time of the refused sale and the name of the member of staff who refused the sale. The record shall be available for inspection at the premises by the police or an authorised officer of the City Council at all times whilst the premises is open.
- 17. A Challenge 25 proof of age scheme shall be operated at the premises where the only acceptable forms of identification are recognised photographic identification cards, such as a driving licence, passport or proof of age card with the PASS Hologram.
- 18. Notices shall be prominently displayed at all exits requesting patrons to respect the needs of local residents and businesses and leave the area quietly.
- 19. All waste shall be properly presented and placed out for collection no earlier than 30 minutes before the scheduled collection times.
- 20. No waste or recyclable materials, including bottles, shall be moved, removed from or placed in outside areas between (23.00) hours and (08.00) hours on the following day.
- 21. No collections of waste or recycling materials (including bottles) from the premises shall take place between (23.00) and (08.00) on the following day.

- 22. No licensable activities shall take place at the premises until the premises has been assessed as satisfactory by the Environmental Health Consultation Team at which time this condition shall be removed from the Licence by the licensing authority.
- 23. The Premises Licence Holder shall ensure that all staff employed at the premises whose duties include the sale or supply of alcohol shall undertake and complete a relevant programme of internal training prior to them being authorised to sell or supply alcohol. The premises licence guidance manual will be the basis of alcohol sales training. Records of the training programme shall be maintained and made available to authorised Officers upon request.
- 24. If the premises is open for business to the public outside of the hours authorised by this Licence for the sale of alcohol, the licence holder shall ensure that all alcohol within the premises (including alcohol behind the counter) is secured in a locked store room or behind locked grilles, locked screens or locked cabinet doors so as to prevent access to the alcohol by both customers and staff.

Conditions proposed by the Environmental Health None

Conditions proposed by the Police None

#### Appendix 5



19 Spring Street, London

#### Resident Count = 103

Licensed premises within 75 metres of 19 Spring Street, London						
Licence Number	Trading Name	Address	Premises Type	Time Period		
10/02041/LIPD	Lolita Sandwich Bar	21 Spring Street London W2 1JA	Shop	Monday to Saturday; 06:00 - 01:00		
21/00409/LIPDPS	Pride Of Paddington Public House	1-3 Craven Road London W2 3BP	Pub or pub restaurant with lodge	Sunday; 12:00 - 22:30   Monday to Thursday; 10:00 - 23:30   Friday to Saturday; 10:00 - 00:00		
17/03167/LIPN	Cafe Dylan Dog	7 Craven Road London W2 3BP	Cafe	Monday to Sunday; 08:00 - 23:00		
19/14337/LIPDPS	Villa Rosa	9 Craven Road London W2 3BP	Restaurant	Sunday; 11:00 - 23:00   Monday to Thursday; 11:00 - 00:00   Friday to Saturday; 11:00 - 00:30		
11/01038/LIPDPS	Ascot Hotel	11 Craven Road London W2 3BP	Hotel, 3 star or under	Sunday; 12:00 - 23:30   Monday to Saturday; 10:00 - 00:00		
09/02650/LIPCH	Spar	12 Craven Road	Shop	Sunday; 10:00 -		

		London W2 3PX		22:30   Monday to Saturday; 08:00 - 23:00
17/03678/LIPVM	The Cork And Bottle	27-29 Spring Street London W2 1JA	Wine bar	Sunday; 12:00 - 23:00   Monday to Saturday; 10:00 - 23:30
19/17176/LIPDPS	Hilton London Paddington Hotel	Hilton London Paddington 146 Praed Street London W2 1EE	Hotel, 4+ star or major chain	Monday to Sunday; 00:00 - 00:00
15/07976/LIPDPS	Raffles Restaurant	Ground Floor 13 Craven Road London W2 3BP	Restaurant	Sunday; 12:00 - 00:00   Monday to Saturday; 10:00 - 00:30
16/11678/LIPDPS	Cheers Limited	Basement And Ground Floor 15 Craven Road London W2 3BP	Shop	Sunday; 10:00 - 22:30   Monday to Saturday; 08:00 - 23:00
20/07490/LIPCH	Aberdeen Steak House	163-167 Praed Street London W2 1RH	Restaurant	Sunday; 10:00 - 00:00   Monday to Saturday; 10:00 - 01:00   Sundays before Bank Holidays; 10:00 - 01:00